XOserve

PAC February 2020

AQ At Risk as at January 2020 Updated Statistics and Visualisation

v1.1 – updated for minor typo on Slide 4

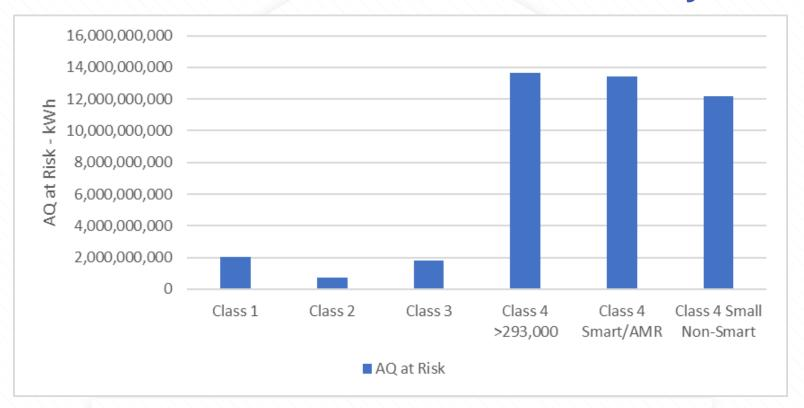
Background

- Xoserve UIG Task Force has identified lack of Meter Reads as a major risk factor for UIG
 - For Class 1 and 2 sites, this means that an estimate is used in daily allocation – difference between estimate and actual creates UIG – resolved once an actual reading is received
 - For Class 3 and 4 sites, this delays reconciliation and means that the AQ could be out of date
- Task Force has developed a set of prototype reports that focus on "AQ at Risk" due to lack of meter readings
- Data extract as at end of January, hence submitted to February PAC as a short notice item

Breakdown of Meter Points

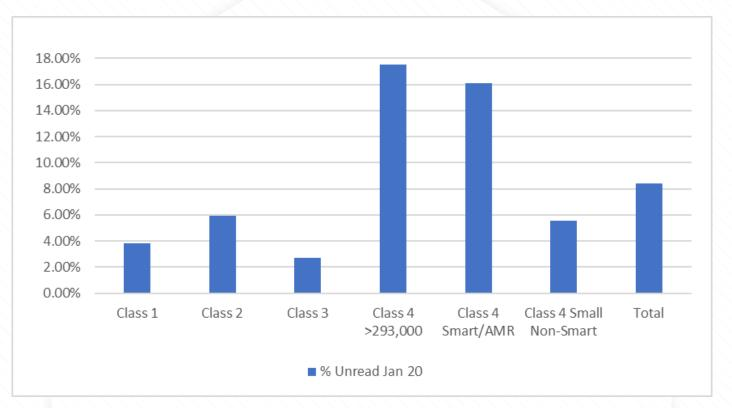
- Reports are for live sites only, broken down into:
 - Class 1 no reads for 3 months (daily read requirement)
 - Class 2 no reads for 3 months (daily read requirement)
 - Class 3 no reads for 3 months (batched daily read requirement)
 - Class 4 AQ >293,000 kWh no reads for 3 months (monthly read requirement)
 - Class 4 AQ <293,000 kWh, Smart/AMR equipment recorded on UKLink – no reads for 3 months (should be read monthly)
 - Class 4 AQ <293,000 kWh, without Smart/AMR equipment recorded on UKLink – no reads for 15 months (should be read annually)
 - Telemetered sites are excluded

AQ at Risk Breakdown as at 31 January 2020



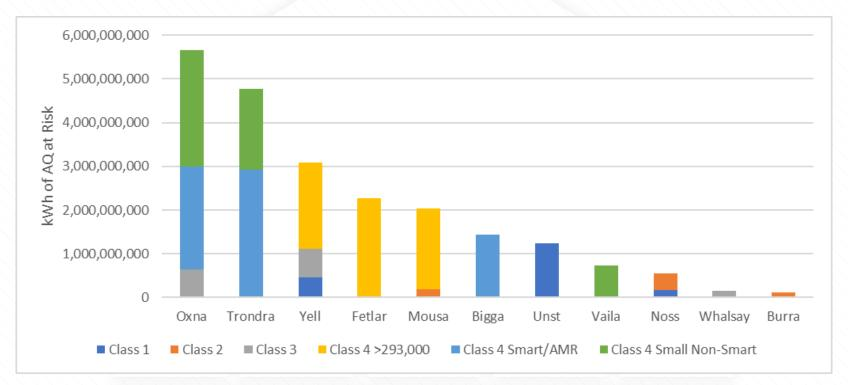
Total AQ at risk – 44 tWh of AQ – c 8% of the LDZ portfolio (*December 43 tWh*) Class 2 has improved but Class 3 has worsened since last report

AQ at Risk Breakdown as at 31 January 2020 - % of Total



Further improvement in Class 2, offset by Class 3. Overall position unchanged at 8.4% of national LDZ AQ overdue for a meter reading

Top 3 Shippers for each Category of AQ at Risk



11 Shippers have 50% of the total AQ at risk
In each case there is a clear top 2 or three Shippers in AQ terms
Oxna and Trondra whilst still largest have shown improvement since last month

XOserve

