

FY24 Capacity and Revenue Monitoring – Monthly Update

May.2023 FY24 P1 (and FY23 P12)

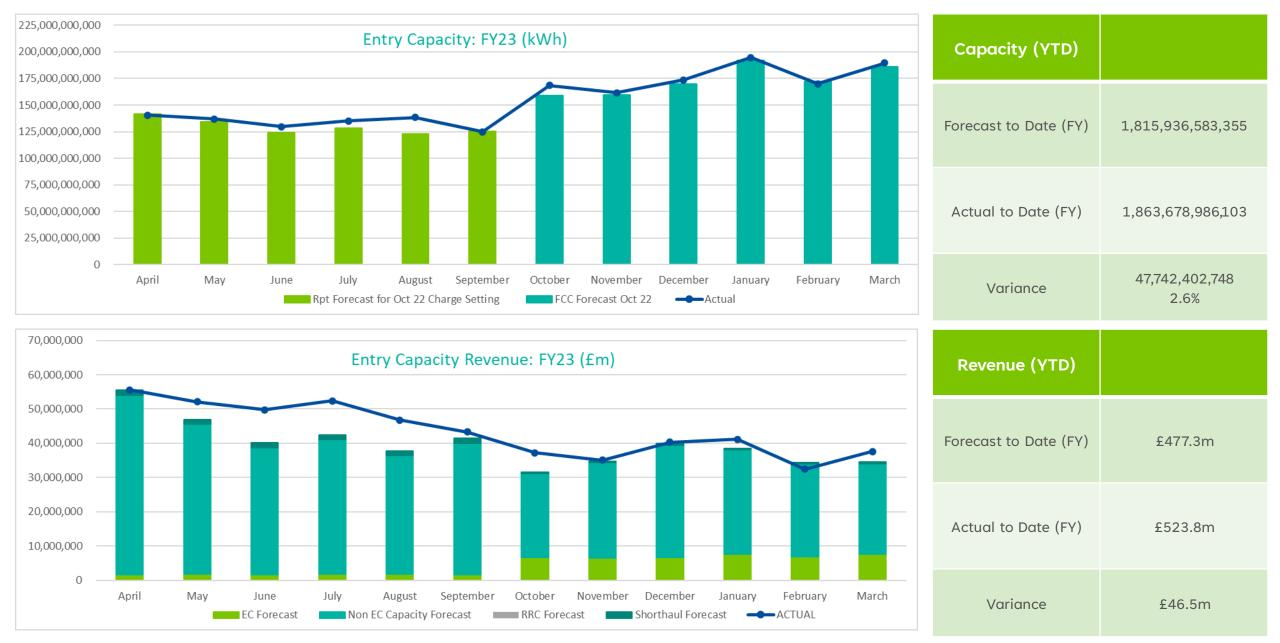


National Gas Transmission | Private & Confidential

FY23 – P12

hational gas transmission

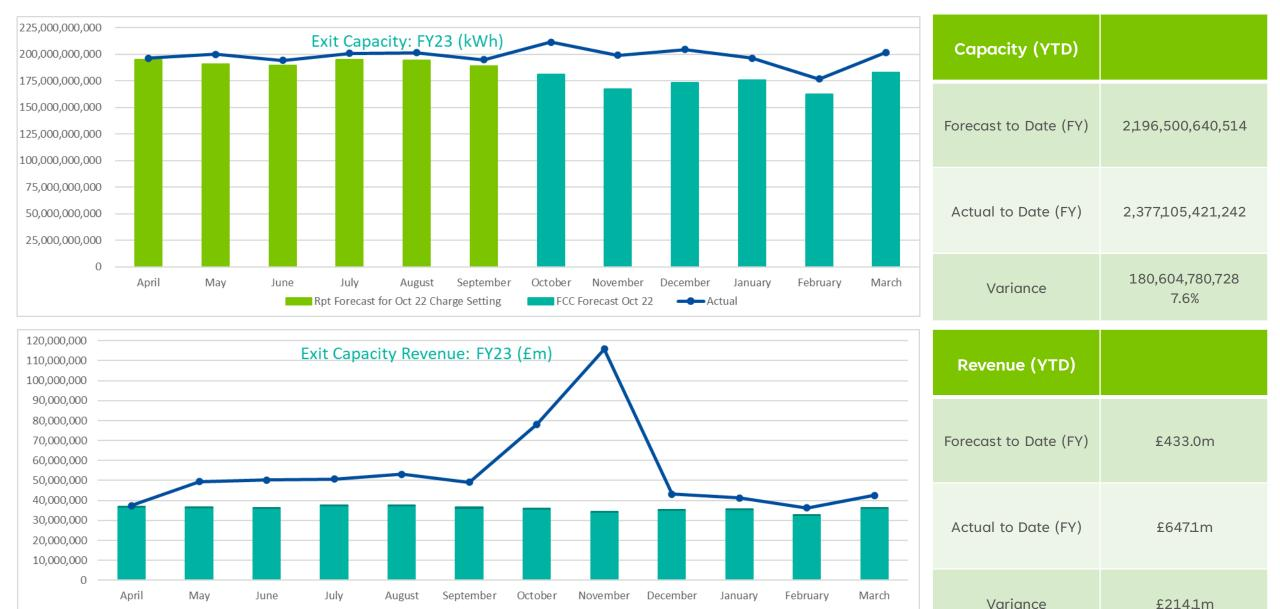
Entry Capacity & Revenue FY23 – at March 2023



Exit Capacity & Revenue FY23 – at March 2023

RRC Forecast

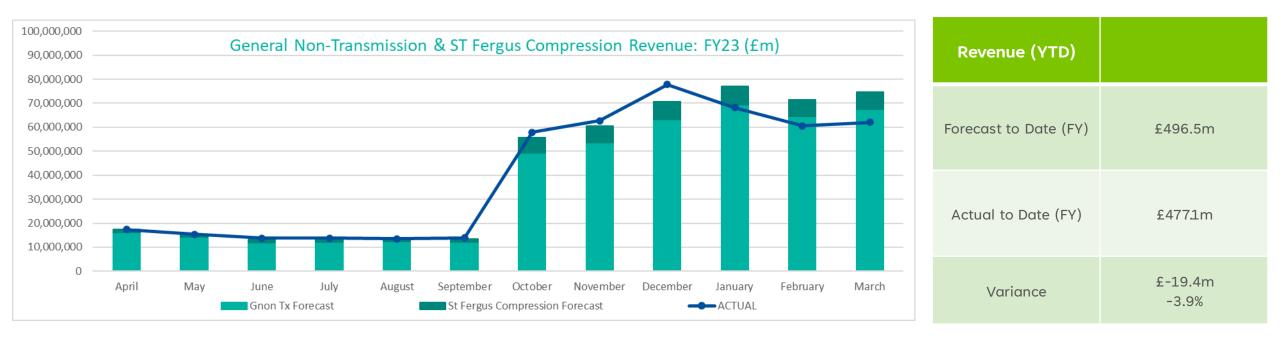
Capacity Forecast



Shorthaul Forecast

ACTUAL

General Non-Transmission & St Fergus Compression Revenue FY23 – at March 2023



Capacity Reserve Prices – October 2023

national gas transmission

Capacity Reserve Prices – October 2023

Capacity Reserve Prices	October 2022	October 2023				
Entry Firm	0.0851	0.0784				
Entry Firm (Storage)	0.0170	0.0157				

Exit Firm	0.0218	0.0127
Exit Firm (Storage)	0.0044	0.0025

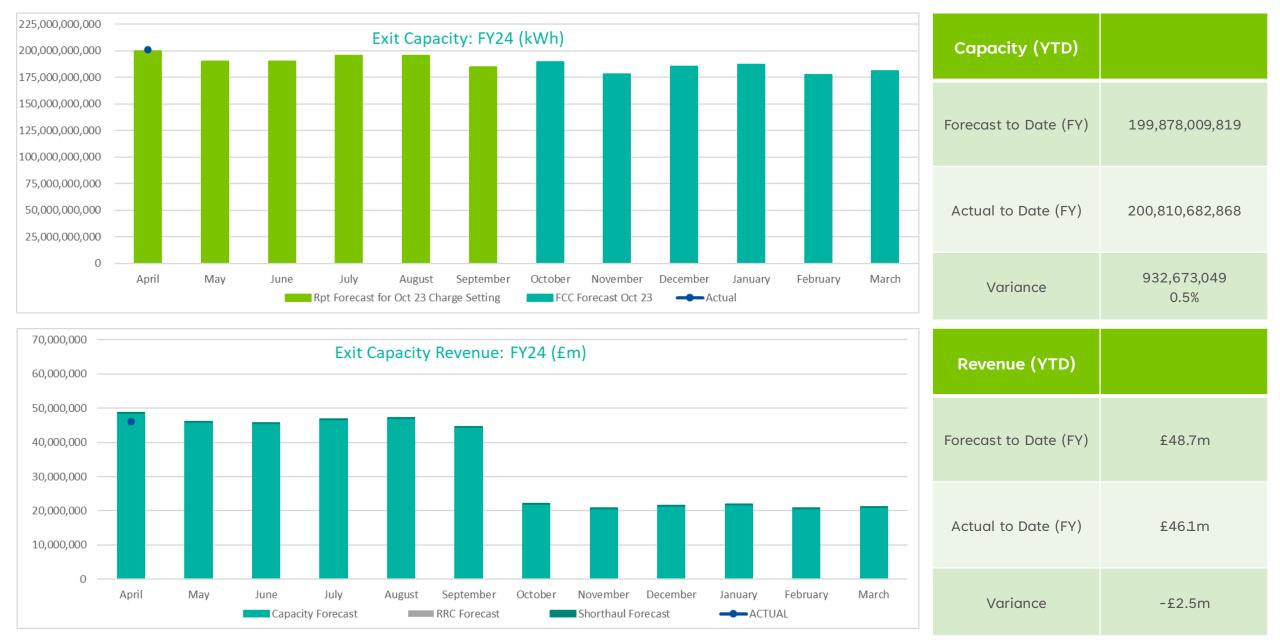
FY24 – P1

hational gas transmission

Entry Capacity & Revenue FY24 – at April 2024



Exit Capacity & Revenue FY24 – at April 2024



General Non-Transmission & St Fergus Compression Revenue FY24 – at April 2024

100,000,000 General Non-Transmission & ST Fergus Compression Revenue: FY24 (£m) 90,000,000 General Non-Transmission & ST Fergus Compression Revenue: FY24 (£m)							Revenue (YTD)							
80,000,000 — 70,000,000 — 60,000,000 — 50,000,000 —													Forecast to Date (FY)	£59.1m
40,000,000													Actual to Date (FY)	£591m
0 —	April	May	June Gnon Tx Fo	July recast	August	September St Fergus (October Compression	November Forecast	December	January ACTUAL	February	March	Variance	-

Contacts

Colin Williams Charging & Revenue Manager

colin.williams@nationalgas.com

Dave Bayliss Revenue Lead

dave.bayliss@nationalgas.com

Kieran McGoldrick Senior Charging Officer

kieran.mcgoldrick@nationalgas.com

General Questions

General Regulatory Change Queries box.gsoconsultations@nationalgrid.com

General Charging Queries

box.NTSGasCharges@nationalgrid.com

General Capacity Queries box.capacityauctions@nationalgrid.com

Thank you

