

13th February 2024



ELECTRICITY GAS INDUSTRY EXPERTS

Welcome: AUGE key contacts



David Speake Lead Consultant

07874 853305

Service Delivery Lead

david.speake@engage-consulting.co.uk



James HillSenior Consultant07395 261632Methodology Lead

james.hill@engage-consulting.co.uk



Sophie Dooley Consultant

07814 893658

Data and Modelling Lead

sophie.dooley@engage-consulting.co.uk



AUGE PAC Issues Log

Background

- In our role as AUGE we identify issues which may be related to performance against required processes
 - Some issues have an obvious and material impact on UIG (calculated at Line in the Sand)
 - Others are apparent in the data we receive but have no UIG impact
- We generally note these issues in the AUG Sub-Committee but their resolution is out of scope of our core service of producing Weighting Factors

- To help progress issue resolution, AUG Sub-Committee has requested a periodic formal report to PAC of any issues that we identify in the course of our analysis
- We now present an updated AUGE PAC issues log every six months: once following Statement production (Q1/2) and once when nearing completion of each year's analysis (Q3/4)



Agenda

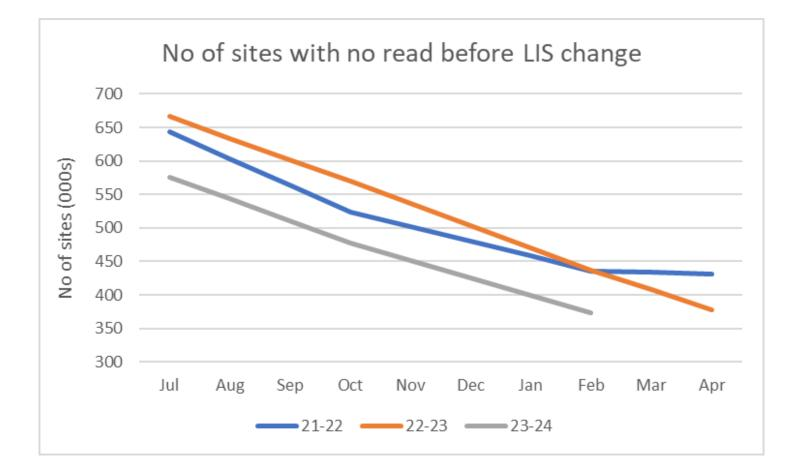
Key Updates to highlight to PAC

- No Read at Line on the Sand metrics
- Isolated & Dead Sites Update
- Prepayment Numbers
- Update of issues with this year's UIG numbers
- Remainder of issues



AUGE 04/05/06: No Read at Line in the Sand

No Read number of sites is improved compared to the last 2 years

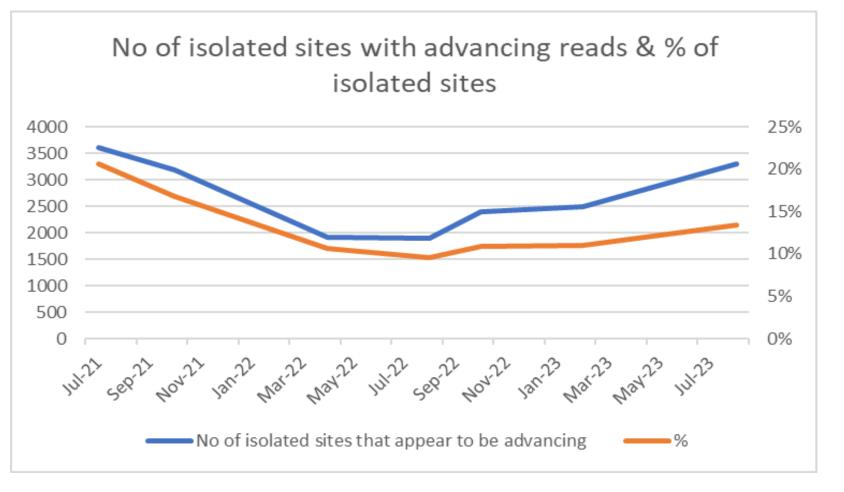


- % of sites in the No Read dataset with more than 1 read rejection is still high: now stands at 79% (slightly down from 83% 9 months ago)
- Number of larger/AMR sites should be attracting Must Reads – around 2.4k sites (up from 2k last year)



AUGE 11: Isolated Sites (Update)

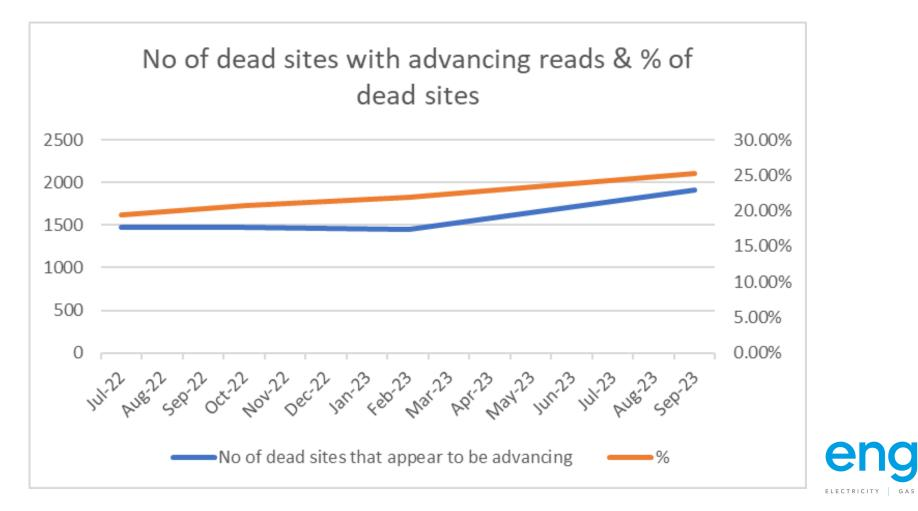
Isolated sites were being addressed but focus appears to have diminished





AUGE 19: Dead Sites

Dead sites since being identified last year, the problem appears to be slowly getting worse



AUGE 16: Prepayment Numbers

Despite some recent improvements large numbers of gas prepayment meters are not identified in CDSP data

Data from CDSP	Industry estimates ¹	Data from CDSP	Industry estimates ¹
(May 2023)	(Dec 2022)	(Jan 2024)	(Dec 2023)
Class 3: 0.1m	Smart: 0.6m	Class 3: 0.5m	Smart: 0.9m
▶ Class 4: 1.6m	Non-Smart: 1.8m	Class 4: 1.6m	Non-Smart: 1.7m
> Total: 1.7m	▶ Total: 2.4m	> Total: 2.1m	▶ Total: 2.6m

DESNZ stats² for Sep-23 suggest 13% of domestic customers pay for gas on prepay ~**3.2m**

¹Engage consolidation of various sources: DESNZ, USwitch, DCC ²DESNZ Quarterly Energy Prices Bulletin



AUG PAC Issues Log (Key Updates 1)

AUGE Issue	PAC Risk	AUGE Contributor	Торіс	Description	lmpact (GWh) 2023-24	Impact (GWh) 2024-25 (Draft Statement)	Other Metrics 2023-24	Other Metrics 2024-25
AUGE04	14	No Read at the Line in the Sand	Overall Scale	Sites not acquiring a read by line in the sand are creating a large amount of UIG	162	113	437k MPRNs	374k MPRNs
AUGE05	10	No Read at the Line in the Sand	Read Rejection	Shippers are receiving repeated read rejections and they are not resolving the root cause	Not Calculated	Not Calculated	83% of MPRNs which had reads rejected have a repeat rejection reason	79% of MPRNs which had reads rejected have a repeat rejection reason
AUGE06		No Read at the Line in the Sand	Must Reads	There are monthly read sites with no accepted read at Line in the Sand. Must reads should occur for monthly read sites and this may not be occurring due to the number of sites without a read for more than 3 years	Not Calculated	Not Calculated	2k MPRNs in No Read pot qualify for a Must Read	2.4k MPRNs in No Read pot qualify for a Must Read
AUGE11		Isolated sites	Advancing Isolated Sites	Isolated sites have meter reads which show that the site is consuming therefore creating UIG	19	21	2.5k MPRNs from pop. 22.7k MPRNs are advancing	3.3k MPRNs from pop. 24.5k MPRNs are advancing



AUG PAC Issues Log (Key Updates 2)

AUGE Issue	PAC Risk	AUGE Investigation	Торіс	Description	Impact (GWh) 2023-24	Impact (GWh) 2024-25 (Draft Statement)	Other Metrics 2023-24	Other Metrics 2024-25
AUGE19		Dead Sites	Advancing Dead Sites	Dead sites have meter reads which show that the site is consuming therefore creating UIG	19	23	1.4k MPRNs from pop. 6.6k MPRNs are advancing	1.9k MPRNs from pop. 7.5k MPRNs are advancing
AUGE16		Site Classification	Prepayment Sites	The number of prepayment meters recorded on UK Link is lower that the number in operation	Not Calculated	Not Calculated	1.7m vs 2.4m	2.1m vs 2.6m



AUG PAC Issues Log (Other Statement Updates)

AUGE Issue	PAC Risk	AUGE Investigation	Торіс	Description	lmpact (GWh) 2023-24	Impact (GWh) 2024-25 (Draft Statement)	Other Metrics 2023-24	Other Metrics 2024-25
AUGE02	1	Theft of Gas	Theft identification	Only a small percentage of estimated total theft is identified and reported into Settlement	Up to 6.8TWh	Up to 6.3TWh		
AUGE14	8	Unregistered	Unregistered Sites	There are consuming sites that have remained unregistered at the line in the sand	53	53		
AUGE15	9	Shipperless	Shipperless Sites	There are consuming sites that have remained shipperless at the line in the sand	17	15		
AUGE09		Correction Factors	Site Specific Correction Factor	Some correction factors are set lower than permitted in legislation	0.4	0.4	32 MPRNs	28 MPRNs
AUGE10	16	Correction factors	Site Specific Correction Factor	Site specific Correction Factors have not been provided by Shippers for all sites that need them	53	44	1.8k MPRNs	1.6k MPRNs



AUG PAC Issues Log (Other Issues)

AUGE Issue	PAC Risk	AUGE Investigation	Торіс	Description	lmpact (GWh) 2023-24	Impact (GWh) 2024-25 (Draft Statement)	Other Metrics 2023-24	Other Metrics 2024-25
AUGE01	1 a)	Theft of Gas	Theft reporting	Detected theft is not always reported into Settlement	Not Calculated	Not Calculated	35% of MPRNs in the TRAS data appear in TOG	18% of MPRNs in the TRAS/TDIS data appear in TOG
AUGE03		Theft of Gas	Energy reporting	The energy that is reported for the same instances of theft is different between TRAS/TDIS and TOG (CMS)	Not Calculated	Not Calculated	20% of thefts in both systems have a different volume	32% of thefts in both systems have a different volume
AUGE07	2	No Read at the Line in the Sand	AQ Corrections	AQ corrections are taking place without an associated read being provided	Not Calculated	Not Calculated		
AUGE08		Consumption Meter Errors - Faulty meter	Consumption Adjustments for faulty meters	Consumption adjustments are not occurring in cases where a faulty meter flag has been applied	Not Calculated	Not Calculated		
AUGE12	22	By-pass	Use of By-pass flag	The open by-pass flag utilisation is low	Not Calculated	Not Calculated		
AUGE13	22	By-pass	Consumption Adjustments	Consumption adjustments completed by-pass operations are rare	Not Calculated	Not Calculated		
AUGE17		Site Classification	Number of Commercial sites	There are a number of non-domestic sites registered as domestic in EUC bands 1 and 2	Not Calculated	Not Calculated		
AUGE18		Site Classification	Number of sites with AMR fitted	The number of sites with AMR recorded on UK link is lower than the number fitted	Not Calculated	Not Calculated	electricity gas i	

Summary

- We have provided details of the 19 issues that we have identified as part of our AUGE work. Today we focused on 3 or 4 particular areas
- We will present an updated AUGE issues list, including any new issues during our H2 2024 analysis, at the November or December 2024 PAC meeting
- Any questions or additional requests for information to <u>AUGE@engage-consulting.co.uk</u>, or via AUGE team contact details



