nationalgrid

Uniform Network Code Operations Reporting Manual

1



UNCORM

Deleted: 7

Version <u>8</u>.0

REVIEW		Formatted: Justified, Space Before: 0 pt
DATE OF	OUTCOME OF REVIEW	Formatted: Justified
REVIEW		Formatted: Font: 11 pt
1997	Version 1.0 – NCOR Manual created and sent to shippers.	Formatted: Justified, Space Before: 0 pt
		Formatted: Font: 11 pt
01/06/2001	Version 3.0 – Amendments to NORM06 and NORM12 reports.	Formatted: Font: 11 pt
		Formatted: Justified
22/04/2005	Version 4.0 – NCOR Manual first published to National Grid Web Site.	Formatted: Font: 11 pt
	Screenshots and definitions updated where necessary (full review of	Formatted: Justified
	document undertaken).	Formatted: Font: 11 pt
		Formatted: Justified
		Formatted: Font: 11 pt
01/03/2006	_ Version 5.0 - Company name change to National Grid and AT Link replaced	Formatted: Font: 11 pt
	by Gemini – some changes to definitions and screenshots.	Formatted: Font: 11 pt
		Formatted: Justified
0.4.0007	Version 0.0. Observe to incompose to the Date Distingent developed as part.	Formatted: Font: 11 pt
Oct 2007	Version 6.0 – Change to incorporate the Data Dictionary developed as part+	Formatted: Justified
		Formatted: Font: 11 pt
		Formatted: Font: 11 pt
22/01/09	Version 7.0 – Data Dictionary: Shrinkage data items updated following	Formatted: Font: 11 pt
	Modification 0203V Revision to DN Shrinkage Regime. Introductory text	Formatted: Justified
	reviewed and updated. Approved at UNCC.	Formatted: Font: 11 pt
		Formatted: Font: 11 pt
16/11/09	Version 8.0 - Change to incorporate amendments to Reports and Data	Formatted: Justified
	Dictionary as a result of remaining UNC RG 140 recommendations & new	Formatted: Font: 11 pt
	Mod requirements implemented as part of Phase 2 of MIPI Project.	Formatted: Font: 11 pt
		Formatted: Justified
		`

Deleted: 7

Formatted: Font: 11 pt

Version <u>8</u>.0

CONTENTS

Section : Title: Version:		
1 Introduction	<u>8</u> .0	
2 Background	<u>8</u> .0	
3 Modifications	<u>8</u> .0	
4 Shipper Operations Reports	<u>8</u> .0	
5 Shipper Operations Report Formats	<u>_8</u> .0	
6. Operational Data	<u>_8</u> .0	胞。

	Formatted: Font: 11 pt
$-\frac{l_i}{l_i}$	Formatted: Font: 11 pt
	Formatted: Font: 11 pt
- 44	Formatted: Font: 11 pt
$-\frac{h'}{h'}$	Deleted:
$-\frac{h}{h}\frac{h}{h}\frac{h}{h}$	Formatted: Font: 11 pt
	Deleted: 7
8677	Formatted: Font: 11 pt
	Formatted: Font: 11 pt
h. /	Formatted: Font: 11 pt
Mi / . {	Formatted: Font: 11 pt
1	Deleted:
<{	Deleted: 7
	Formatted: Font: 11 pt
	Deleted:
御心(Formatted: Font: 11 pt
	Deleted: 7
翻出	Formatted: Font: 11 pt
聽到	Formatted: Font: 11 pt
轮的	Formatted: Font: 11 pt
聽到	Formatted: Font: 11 pt
撤回	Deleted:
物的	Formatted: Font: 11 pt
撤到	Deleted: Index
皺	Deleted: 7
(観)	Formatted: Font: 11 pt
一種創	Formatted: Font: 11 pt
「髋(Formatted: Font: 11 pt
二额	Formatted: Font: 11 pt
- 10	Deleted: 5
	Formatted: Font: 11 pt
- 30	Deleted: 7
	Formatted: Font: 11 pt
	Formatted: Font: 11 pt
	Formatted: Font: 11 pt
	Deleted:
j.	Deleted: Dictionary 7
j.	Formatted: Font: 11 pt
	Formatted: Font: 11 pt
(Formatted: Justified
{/ 1	Deleted: 7
10	

Deleted:

I

I

1

I

I

I

|

1. INTRODUCTION

This is the document referred to in TPD section V9.4.2 of the Uniform Network Code ("The Code"). The purpose of this document ("The Reporting Manual") is to provide a summary of the gas data provided by National Grid, brief instructions on how to access the information, and definitions of the various Operational Data items that will be published.

Gas data is available to Users via the following services;

- Shipper Operations Reports: These reports contain Shipper specific information and are published on the Lotus Notes Shipper Information Service database (SIS), See section 4 for more information on Shipper Operations Reports,
- Operational Data area of National Grid Website.
 - <u>Report Explorer: Reports are updated on a daily basis and contain generic</u>
 <u>gas data relating to the operation of the system. The reports are</u>
 <u>downloadable in either a pdf or Excel report.</u>
 - Data Item Explorer: Individual generic data items, published on the National
 Grid Website in csv / Excel format. A list of all available data items together
 with their respective definitions can be found within the Data Dictionary (See section 6 for more information).
 - <u>Additional operational information: A range of additional information and</u>
 <u>reports relating to the operation of the system e.g. Capacity Auctions, Storage</u>
 <u>info etc</u>

National Grid NTS will use reasonable endeavours to ensure that all data items are updated in line with the frequency defined within the Data Dictionary section of this document. However, it should be noted that in a number of cases the data does not originate from National Grid NTS and National Grid NTS is reliant on a 3rd party providing it with the data.

The Reporting Manual also sets out the procedure for modifications to the data or reports and the distribution to those reports.

This document does not form a part of the "Code".

2. BACKGROUND

The information contained within the <u>Shipper Operations</u>, reports and <u>Operational Data</u>*, (together "the Information") is made available as an information service only and National Grid NTS do not assume any responsibility for the accuracy of or the content of the Information including without limitation, any delay that may occur in making available the Information. National Grid NTS does not assume any responsibility for the variation, amendment, modification or any other alteration to the Information subsequent to its receipt by Shippers or 3rd Parties.

The Information is not in substitution of that information provided to Users for the purposes of determining amounts payable by Users to National Grid NTS, or by National Grid NTS to Users in accordance with the Code and the format, content and frequency of the Reports have been developed for information purposes only and not for use by User's for financial analysis purposes or the audit of amounts payable to National Grid NTS.

UNCORM

Version 8.0

	Formatted	[1]
j	Formatted	[2]
4	Deleted:edata	
1	Formatted	[4]
ľ	Formatted	([5]
14	Deleted:	
鍧	Formatted	[6]
1	Deleted: .	
낅	Formatted	
2	Formatted	[[7]
6	Formatted	[8]
27	Formatted	[9]
', ' ', '	Deleted: Report Exp	([10]
$\left\langle \cdot \right\rangle$	· · · · · ·	
/ / /]	Deleted: Operationa	
/1	Formatted	[11]
-1	Deleted: ;	
- 1	Formatted	([12])
	Deleted: :	
	Formatted	[13]
	Formatted	[14]
	Formatted	[15]
	Formatted	[16]
	Deleted: Items of O	pe [17]
	Formatted	[18]
$\left(\right)$	Deleted: are	
Ś	Formatted	[19]
$\langle \cdot \rangle$	Deleted: described	
Ľ.	Formatted	
V_{i}	·······································	〔… [20] 〕
	Deleted: and are put	
		oli([21]
	Deleted: and are put	oli:[[21])
	Deleted: and are put Formatted	oli:[[21]) [[22]]
	Deleted: and are put Formatted Formatted	Dii{ [21] [22] [23]
	Deleted: and are put Formatted Formatted Deleted: ¶ Formatted	oli: [21] ([22] ([23]) ([24])
	Deleted: and are put Formatted Formatted Deleted: ¶	Dii [[21] [[22] [[23] [[24] [[25]
	Deleted: and are put Formatted Formatted Deleted: ¶ Formatted Formatted Formatted	oli: [21] ([22] ([23]) ([24])
	Deleted: and are put Formatted Formatted Deleted: ¶ Formatted Formatted Formatted Deleted:	oli [[21] [[22] [[23] [[24] [[25] [[26]
	Deleted: and are put Formatted Formatted Deleted: ¶ Formatted Formatted Formatted Deleted: Formatted	oli [[21] [[22] [[23] [[23] [[24] [[25] [[26] [[27]]
	Deleted: and are put Formatted Formatted Deleted: ¶ Formatted Formatted Deleted: Formatted Formatted Formatted	oli [[21] [[22] [[23] [[23] [[24] [[25] [[26] [[27] [[28]
	Deleted: and are put Formatted Formatted Deleted: ¶ Formatted Formatted Deleted: Formatted Formatted Formatted Formatted	oli [21] [22] ([23] ([24]) ([25] ([26]) ([26]) ([27]) ([28] ([29])
	Deleted: and are put Formatted Formatted Deleted: ¶ Formatted Formatted Deleted: Formatted Formatted Formatted Formatted Formatted	oli [[21] [[22] [[23] [[23] [[23] [[25] [[25] [[26] [[27]] [[27] [[28] [[29] [[30]]
	Deleted: and are put Formatted Formatted Deleted: ¶ Formatted Formatted Deleted: Formatted Formatted Formatted Formatted Formatted Formatted Formatted	oli [21] [22] [23] [23] [24] [25] [26] [26] [28] [29] [30] [31]
	Deleted: and are put Formatted Formatted Deleted: ¶ Formatted Formatted Deleted: Formatted Formatted Formatted Formatted Formatted Formatted Formatted Formatted	oli [21] [22] ([23] [24] ([24] ([25] ([26] ([26] ([27]) ([28] ([29] ([30] ([31]) ([32]
	Deleted: and are put Formatted Formatted Deleted: ¶ Formatted Formatted Formatted Formatted Formatted Formatted Formatted Formatted Formatted Formatted Formatted Formatted	Image: Constraint of the second se
	Deleted: and are put Formatted Formatted Deleted: ¶ Formatted Formatted Formatted Formatted Formatted Formatted Formatted Formatted Formatted Formatted Formatted Formatted Formatted Formatted	Image: Constraint of the second se
	Deleted: and are put Formatted Formatted Deleted: ¶ Formatted Formatted Deleted: Formatted Formatted Formatted Formatted Formatted Formatted Formatted Formatted Formatted Formatted Formatted Formatted Formatted	Image: Constraint of the second se
	Deleted: and are put Formatted Formatted Deleted: ¶ Formatted Formatted Formatted Formatted Formatted Formatted Formatted Formatted Formatted Formatted Formatted Formatted Formatted Formatted Formatted Formatted Formatted Formatted Formatted	Image: Constraint of the second se
	Deleted: and are put Formatted Formatted Deleted: ¶ Formatted Formatted Formatted Formatted Formatted Formatted Formatted Formatted Formatted Formatted Formatted Formatted Formatted Formatted Formatted Formatted Formatted Formatted	Image: Constraint of the second se
	Deleted: and are put Formatted Formatted Deleted: ¶ Formatted	Image: Constraint of the second se
	Deleted: and are put Formatted Formatted Deleted: ¶ Formatted	Image: Constraint of the second se
	Deleted: and are put Formatted Formatted Deleted: ¶ Formatted	Image: Constraint of the second se
	Deleted: and are put Formatted Formatted Deleted: ¶ Formatted	→ ([21] ([21] ([22] ([23] ([23] ([24]) ([25] ([25] ([26]) ([27] ([28]) ([27] ([28]) ([30] ([31]) ([32] ([33]) ([35] ([36]) ([37]) ([38])
	Deleted: and are put Formatted Formatted Deleted: ¶ Formatted	011 [21] [22] [23] [24] [25] [26] [27] [26] [27] [26] [27] [28] [29] [30] [30] [30] [31] [33] [34] [36] [37] [38] e ([39] [40] [42]
	Deleted: and are put Formatted Formatted Deleted: ¶ Formatted	011 [21] [22] [23] [24] [25] [26] [27] [26] [27] [26] [27] [28] [29] [30] [30] [30] [31] [33] [34] [36] [37] [38] e ([39] [40] [42]

3. MODIFICATION

National Grid NTS and the Uniform Network Code Committee or any relevant Sub Committee will meet to discuss modifications to this Report Manual as required and National Grid NTS will consider revisions to the Reporting Manual in the light of these discussions. All modifications will also be presented to the UK Link committee for information only.

4. SHIPPER OPERATIONS REPORTS

These reports contain Shipper specific information and are made available to Shippers only via the Lotus Notes based Shipper Information Service (SIS).

Daily <u>Reports</u> SORD01 Daily Imbalance Report	
Monthly Poports	
 SORM03 Output Scheduling SORM05 Shipper Imbalance SORM06 Daily Cashout Quantities SORM16 Monthly Balance Financial Position SORM24 Balancing Neutrality SORM25 Entry Capacity Booking SORM26 Extent of Capacity Trading 	
5. SHIPPER OPERATIONS REPORT FORMATS	

6. OPERATIONAL DATA

All Operational Data described in the sections below can be found within the Operational Data section of the National Grid website (http://www.nationalgrid.com/uk/Gas/Data/).

For help regarding Operational Data please see the Supplementary Help screen (http://www.nationalgrid.com/uk/Gas/Data/help/).

6.1 REPORT EXPLORER

The Report Explorer allows users to download a number of useful pre-defined reports that include a number of the data items available individually via the Data Item Explorer and as defined within the Data Dictionary.

To access the Report Explorer please use the following link: http://marketinformation.natgrid.co.uk/gas/ReportExplorer.aspx

UNCORM

Version <u>8</u>.0

ļ	Formatted	[44]
Ņ	Formatted	[45]
΄,Ι	Formatted	[46]
Ά	Deleted: ¶	
Ņ	Formatted	[47]
` _(Formatted	[48]
1	Formatted	[49]
';{	Formatted	[50]
//	Formatted	[51]
//	Deleted: 4.1 Shipper	[52]
;,(Formatted	[53]
:,{	Formatted	[54]
',{	Deleted:)	
//	Formatted	[55]
ζ,{	Deleted:	
/	Formatted	[56]
-{	Deleted: reports	
-{	Formatted	[57]
-	Formatted	[58]
-	Formatted	[59]
(Deleted:	
j,	Formatted	[60]
Y, (Formatted	[61]
	Formatted: Bullets an	
	Numbering	[[62]
	Formatted Deleted:	([63]
	Formatted	
''(''(Deleted: reports	([64])
	Formatted	
	Formatted	([65])
ril I f	Formatted	([66])
r, i L'i (Deleted:	<u> [67] </u>
50	Formatted	[68]
	Formatted	[69]
5	Formatted: Bullets an	
핥	Numbering	[70]
핥	Deleted:	
	Formatted Formatted	[[71]
	Formatted	[72]
	Deleted:	[73]
	Formatted	
	Deleted: :	[74]
	Formatted	[75]
	Deleted: See individu	[[75]
	Deleted: DATA DICTI	
	Formatted	[[77]]
ľ	Formatted	([78])
ľ	Formatted	([79]
ŀΪ	Field Code Changed	

Formatted

					;	Deleted: :¶
					11	Formatted
×					1	Formatted
<u>6.2 DATA D</u>						Formatted
Lioing the De	to Itam Explorer tool o	n the website wears	re oble te produ	las bospaka reporta		Formatted
	ta Item Explorer tool o ariety of dates and indi					Formatted
	anety of dates and mar			•		Formatted
The following	g data dictionary cont	ains definitions for t	hese data Items	s which have been		Formatted
	nto the following areas					Formatted
	.					Formatted
Balancing	Capacity Auction	Capacity Entry	Capacity Exit			Formatted
Demand Storage	Gas Trading Prices		Linepack Supply	LNG Throughput		Formatted
Weather	11003				Mer. V	Deleted: D
					11200	Formatted
Click on the a	attachment to view the	data dictionary.				Formatted
			y	•	職制	Formatted
				•	捕殺之	Formatted
_					推动。	Formatted
•				•	調約	Formatted
					WAREAL	

Deleted: :¶ Formatted	[93] ([94] ([94] ([95] ([96] ([97] ([97] ([97] ([100] ([100] ([101] ([102] ([103] ([104] ([105] ([106] ([107] ([109] ([110] ([111] ([112] ([112]
Formatted Formatted	([95] ([96] ([97] ([98] ([99] ([100] ([101] ([101] ([102] ([103] ([103] ([104] ([105] ([105] ([105] ([106] ([107] ([108] ([110] ([111] ([111]
Formatted Formatted	([95] ([96] ([97] ([98] ([99]) ([100] ([101] ([101] ([102] ([103] ([103] ([104]) ([105]) ([105] ([106] ([107]) ([108]) ([110] ([111]) ([111])
Formatted Formatted Formatted Formatted Formatted Formatted Formatted Deleted: D Formatted Formatted Formatted Formatted Formatted Formatted Formatted Formatted Formatted Formatted Formatted Formatted	([96] ([97] ([98] ([99] ([100] ([101] ([102] ([103] ([103] ([104] ([105] ([105] ([106] ([107] ([108] ([109] ([111] ([112]
Formatted Formatted Formatted Formatted Formatted Formatted Formatted Formatted Formatted Formatted Formatted Formatted Formatted Formatted Formatted Formatted	([97] ([98] ([99] ([100] ([101] ([102] ([103] ([103] ([104] ([104] ([105] ([105] ([107] ([108] ([109] ([111] ([1112])
Formatted Formatted Formatted Formatted Formatted Deleted: D Formatted Formatted Formatted Formatted Formatted Formatted Formatted Formatted Formatted	([98] ([99] ([100] ([101]) ([102] ([102] ([103] ([104]) ([104]) ([105] ([106]) ([107] ([108]) ([110] ([111]) ([1112])
Formatted Formatted Formatted Formatted Deleted: D Formatted Formatted Formatted Formatted Formatted Formatted Formatted Formatted Formatted	([99] ([100] ([101] ([102] ([103] ([103] ([104] ([105] ([105] ([106] ([107] ([108] ([110] ([111] ([112]
Formatted Formatted Formatted Deleted: D Formatted Formatted Formatted Formatted Formatted Formatted Formatted Formatted Formatted	([100] ([101] ([102] ([103] ([103] ([104] ([105] ([105] ([105] ([106] ([107] ([108] ([110] ([111] ([112]
Formatted Formatted Formatted Deleted: D Formatted Formatted Formatted Formatted Formatted Formatted Formatted Formatted	([101] ([102] ([103] ([104] ([104] ([105] ([105] ([106] ([107] ([108] ([110] ([111] ([112])
Formatted Formatted Deleted: D Formatted Formatted Formatted Formatted Formatted Formatted Formatted	[102] [103] ([104] ([105] ([106] ([107] ([108] ([109] ([111] ([112]
Formatted Deleted: D Formatted Formatted Formatted Formatted Formatted Formatted Formatted	([103] ([104] ([105] ([106] ([107] ([108] ([109] ([110] ([111] ([112]
Deleted: D Formatted Formatted Formatted Formatted Formatted Formatted Formatted	([104] ([105] ([106] ([107] ([108] ([109] ([110] ([111] ([112]
Formatted Formatted Formatted Formatted Formatted Formatted Formatted	([105] ([106] ([107] ([108] ([109] ([110] ([111] ([112]
Formatted Formatted Formatted Formatted Formatted Formatted	([106] ([107] ([108] ([109] ([110] ([111] ([112]
Formatted Formatted Formatted Formatted Formatted Formatted	([106] ([107] ([108] ([109] ([110] ([111] ([112]
Formatted Formatted Formatted Formatted Formatted Formatted	[107] [108] [109] [110] [111] [112]
Formatted Formatted Formatted Formatted Formatted	[108] ([109] ([110] ([111] ([112]
Formatted Formatted Formatted Formatted	[109] ([110] ([111] ([112]
Formatted Formatted Formatted	[110] ([111] ([112]
Formatted	([111] ([112]
Formatted	[112]
	<u> </u>
Tormatted	
Formatted	[113]
Formatted	[[114]
Deleted:	[[115]
11	
Formatted	[[116]
Formatted	[117]
Formatted	[118]
Deleted: Maintenand	
Formatted	([119]
Formatted	[120]
Formatted	[121]
Formatted	[122]
Formatted	[123]
Deleted:	
Formatted	[[124]
Deleted:	
Formatted	[125]
Formatted	[126]
Formatted	[[127]
Formatted	[128]
Formatted	[129]
Formatted	[[130]
Formatted	[[131]
Deleted: 9	[132]
Formatted	[[133]
Deleted: 7	
-	

I

I

1

I

APPENDIX A: Shipper Operations Report Formats

This appendix provides a summary of the following Shipper Operations Reports together	Formatted: Font: 11 pt
with an example of the format of the report.	Formatted: Justified
SORD01 Daily Imbalance Report SORM02 Input Scheduling	Formatted: Indent: Left: 1.27 cm, Hanging: 0.63 cm
 SORM03 Output Scheduling SORM05 Shipper Imbalance 	Formatted: Bullets and Numbering
 SORM06 Daily Cashout Quantities SORM16 Monthly Balance Financial Position 	Formatted: Bulleted + Level: 1 + Aligned at: 1.27 cm + Tab
SORM24 Balancing Neutrality	after: 1.9 cm + Indent at: 1.9 cm
SORM25 Entry Capacity Booking SORM26 Extent of Capacity Trading	
 SORM31 NTS Exit Capacity Booking 	

Formatted: Justified

<u>U</u>NCORM

Version <u>8</u>.0

Deleted: 7

 Report No: SORD01
 Area of Reporting: Shipper Operations

Title of Report: Daily Imbalance Table.

1. Brief Description:

This report shows the shipper's percentage imbalances net of NDM forecast deviation for each gas flow day. The community average, highest and lowest scores are shown for comparison purposes.

The recipient of the report will be able to see their position in the table. However, they will not know the identities of other shippers in the table. The report will include legacy contracts and National Grid accounts.

The aim of the table is to enable shippers to compare their balancing performance to other shippers on each gas flow day.

2. Details:

The Imbalance amount is calculated as (Inputs-Outputs), taking account of trades but not OCM bids, and net of NDM forecast deviation if it is favourable to the shipper. The imbalance percentage is the imbalance amount divided by throughput as defined in the Uniform Network code. i.e (Inputs + Outputs)/2. The NDM forecast deviation is calculated as the difference between the end of day NDM renomination (on D) and the NDM allocation (on D+5).

This table is based on default input allocations, therefore the imbalance figures shown are subject to change when actual allocation figures are available at M+15.

The lowest, average (arithmetic mean) and highest imbalance percentages are shown for comparison purposes.

3. Distribution:

The report will be available daily in the Shipper Information Service Database at D+7.

4. Production Schedule:

This report will be generated for each gas flow day and will be made available on the Shipper Information Service on D+7.

Formatted: Font: 11 pt
Formatted: Font: 11 pt
Formatted: Justified
Formatted: Font: 11 pt

Deleted: Deleted:

Version <u>8</u>.0

Deleted: 7

Shipper Community Daily Imbalance Table

For Gas Day:

Shipper	Abs 🛍 Initiatance
Shippert	0.00
Shipper2	0.00
Shipper3	0.00
Shipper4	0.00
ShipperS	0.00
Shipper6	0.00
Shipper7	0.00
Shipper9	0.00
Shipper9	0.00
Shipper 10	0.00
Shipper11	0.00
Shipper12	0.00
Shipper13	0.00
Shipper 14	0.03
Shipper15	0.07
Shipper 16	O. 1D
Shipper17	0.11
Shipper18	0.15
Shipper19	O. 1B
Shipper20	0.20
Shipper21	0.25
Shipper22	0.26
Shipper23	0.29
Shipper24	0.32
Shipper25	0.34
Shipper28	0.40
Shipper27	0.42
Shipper28	0.49
Shipper29	0.57
Shipper30	0.5B
Shipper31	0.76
Shipper32	0.77
Shippar33	0.98
Shipper34	1.10
Shipper35	1.1B
Shipper38	1.25
Shipper37	1.26
Shipper38	1.95
Shipper39	2.46
Shipper40	2.54
Shipper41	2.64
Shipper42	2.67

NCORM

Shipper	Abs 🗉 In balance
Shipper43	2.79
Shipper44	2.91
Shipper45	3.55
Shipper46	3.80
Shipper47	4.11
Shippar4B	5.38
Shipper49	5.50
Shipper50	5.72
Shipper51	5.72
Shipper52	6.82
Shipper53	7.02
Shipper54	7.85
Shipper55	9.30
Shipper56	9.30
Shipper57	9.78
Shipper58	10.8D
Shipper50	12.1 B
Shipper60	13.76
Shipper81	20.28
Shipper62	25.66
Shipper63	28.54
Shipper64	29.71
Shipper65	51.24
Shipper66	54.42
Shipper67	117.82
ShipperSB	119.6B
Shipper60	192.16
Shipper70	194.75
Shipper71	195.04
Shipper72	195.45
Shipper73	199.97
Shipper74	200.00
Lowest	0.00
Average	23.99
Highest	200.00

The Imbalance figures are Net of the NDM deviation.

NCORM

Report No: SORM02	Area of Reporting: Shipper Operations.		Formatted: Font: 11 pt
	A	, ``.	Formatted: Font: 11 pt
Title of Report: Input Scheduling	Report		Formatted: Font: 11 pt
The of Report. Input Scheduling			Formatted: Font: 11 pt
1. Brief Description:		<. N	Formatted: Font: 11 pt
			Formatted: Font: 11 pt
	etween the nominated and allocated gas flows and the	э 🔪	Formatted: Font: 11 pt
Scheduling Charge incurred for ea	ach day of a month for a given Input Terminal.		Formatted: Justified
It is used to monitor a shipper's nominated quantity.	ability to deliver into an Input Point according to its	S	Formatted: Font: 11 pt

2. Details:

The Scheduling difference is calculated from the Shipper's Renomination less Allocation figures for all sub-terminal inputs into that Terminal. This difference is then subject to 3 and 5 % tolerance levels. The tolerance levels are calculated as 3 and 5 percent of the renomination figure.

Any amount of the scheduling difference that exceeds the 3 percent inner tolerance up to the 5 % outer tolerance is charged at 2 % of the System Average Price (SAP) on the given day. Any amount of the difference that exceeds the 5 % outer tolerance level will be charged at 5 % of the SAP price.

The Scheduling quantities that exceed the inner (3 %) tolerance level are shown together with the daily Input Scheduling Charge.

The Community Total Input Scheduling Charges are shown daily and monthly for comparison purposes.

3. Distribution:

This report will be available on the Shipper Information Service Database each month at M+30.

4. Production Schedule:

The report will be generated and published to the Shipper Information service database by M+30.

Formatted: Font: 11 pt

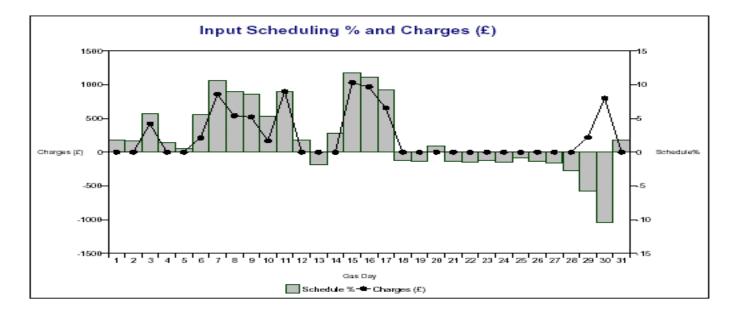
January 2005

SHIPPER A

TERMINAL 1

Gas Day	Renominations (KWh) (A)	Allocations (kWh) (B)	Scheduling Diff (kWh) (C) C = B - A	Scheduling % (D) D = C * 100/A	Tolerance (3%) (E) E = A * 0.03	Tolerance (5%) (F) F= A * 0.05	Scheduling Qty (kWh) (G) G = C - E	Charge Æ)	Community Total Charge
1	52,947 <i>,</i> 890	53,931,835	983,945	1.86	1,588,437	2,647,395	0	0.00	7,997.37
2	42,576,803	43,291,600	714,797	1.68	1,277,304	2,128,840	0	0.00	5,945.73
3	53,497,973	56,581,935	3,083,962	5.76	1,604,939	2,674,899	1,479,023	422.71	3,744.15
4	45,941,366	46,588,413	647,047	1.41	1,378,241	2,297,068	0	0.00	4,497.43
Б	39,712,856	39,952,674	239,818	0.60	1,191,386	1,985,643	0	0.00	6,176.98
6	31,264,648	33,003,364	1,738,716	5.56	937,939	1,563,232	800,777	212.63	3,880.53
7	28,033,433	31,014,348	2,980,915	10.63	841,003	1,401,672	2,139,912	860.39	4,533.19
8	22,607,783	24,644,654	2,036,871	9.01	678,233	1,130,389	1,358,638	541.41	5,755.27
9	24,676,819	26,804,859	2,128,040	8.62	740,305	1,233,841	1,387,735	523.98	5,162.89
10	32,379,737	34,103,528	1,723,791	5.32	971,392	1,618,987	752,399	169.18	8,944.29
11	38,972,075	42,459,016	3,486,941	8.95	1,169,162	1,948,604	2,317,779	902.70	5,219.00
12	38,469,334	39,153,441	684,107	1.78	1,154,080	1,923,467	0	0.00	7,567.51
13	63,375,331	62,217,289	-1,158,042	-1.83	1,901,260	3,168,767	0	0.00	7,481.79
14	59,074,572	60,740,651	1,666,079	2.82	1,772,237	2,953,729	0	0.00	3,118.18
15	28,906,891	32,324,347	3,417,456	11.82	867,207	1,445,345	2,550,249	1,033.03	6,522.31
16	29,798,862	33,105,235	3,306,373	11.10	893,966	1,489,943	2,412,407	969.99	8,522.46
17	27,079,204	29,574,636	2,495,432	9.22	812,376	1,353,960	1,683,056	657.54	7,820.59
18	55,935,337	55,242,709	-692,628	-1.24	1,678,060	2,796,767	0	0.00	3,569.76
19	45,549,213	44,943,740	-605,473	-1.33	1,366,476	2,277,461	0	0.00	5,356.73
20	46,788,243	47,226,748	438,505	0.94	1,403,647	2,339,412	0	0.00	3,550.13
21	51,974,020	51,266,770	-707,250	-1.36	1,559,221	2,598,701	0	0.00	6,132.11
22	59,071,701	58,207,659	-864,842	-1.46	1,772,151	2,953,585	0	0.00	6,316.43
23	62,577,912	61,777,245	-800,667	-1.28	1,877,337	3,128,896	0	0.00	4,980.33
24	64,511,790	63,566,432	-945,358	-1.47	1,935,354	3,225,590	0	0.00	9,754.00
25	62,065,149	61,537,358	-527,791	-0.85	1,961,964	3,103,257	0	0.00	6,573.79
26	61,676,331	60,873,798	-802,533	-1.30	1,850,290	3,083,817	0	0.00	9,323.95
27	52,815,206	51,986,151	-829,055	-1.57	1,584,456	2,640,760	0	0.00	7,699.00
28	46,351,908	45,102,594	-1,249,314	-2.70	1,390,557	2,317,595	0	0.00	5,415.45
Totals	1,379,200,615	1,398,361,160	46,422,279	3.37				7,315.35	189,723.33

Gas Day	Renominations (KWh) (A)	Allocations (kWh) (B)	Scheduling Diff (kWh) (C) C = B - A	Scheduling % (D) D = C * 100/A	Tolerance (3%) E = A ² 0.03	Tolerance (5%) (F) F= A * 0.05	Scheduling Qty (kWh) (G) G = C - E	Charge (€)	Community Total Charge
29	29,219,541	27,540,061	-1,679,480	-5.75	876,586	1,460,977	802,894	219.34	8,004.22
30	26,469,201	23,699,967	-2,769,234	-10.46	794,076	1,323,460	1,975,158	802.45	6,162.76
31	54,879,486	55,898,103	1,018,617	1.86	1,646,385	2,743,974	0	0.00	3,995.00
Totals	1,379,200,615	1,398,361,160	46,422,279	3.37				7,315.35	189,723.33



NCORM

 Report No: SORM05
 Area of Reporting: Shipper Operations

Title of Report: Shipper Imbalance

1. Brief Description:

This report shows the shipper's percentage imbalance net of NDM forecast deviation for each gas flow day in the month.

The aim of the table is to enable the shipper to compare their balancing performance with the rest of the shipper community over a month.

2. Details:

The report shows the shipper's total input and output allocations. The NDM forecast deviation is calculated as the difference between the end of day NDM renomination (on D) and the NDM allocation (on D+1).

The imbalance quantity is calculated as the difference between the input and output allocation less the NDM deviation. The imbalance quantity is expressed as a percentage of average throughput, calculated as the sum of total inputs and total outputs divided by two.

The community average imbalance percentage on the day is shown for comparison purposes. Also shown are the shipper and community average imbalance percentages for the month.

3. Distribution:

The report will be available on the Shipper Information Service database each month at M+30.

4. Production Schedule:

The report will be generated and published to the Shipper Information Service database by M+30.

Formatted: Font: 11 pt Formatted: Justified Formatted: Font: 11 pt

Formatted: Font: 11 pt

Shipper Imbalance

SHIPPER A

January 2005

Gas Day	Inputs (kWh)	Outputs (KWh)	NDM Feast Deviation (kWh)	Imbalance Qty Inc. NDM Feast Deviation (kWh)	Abs % Imbalance	Community Imbalance %	Community Avg %	
1	173,716,861	227,141,215	-101,110	2,265,398	1.13	3.95	5.21	
2	133,016,933	210,802,177	15,444	-7,128,560	4.15	2.31	4.81	
3	146,052,884	210,846,787	37,981	-1,346,765	0.75	0.78	1.70	
4	201,717,397	204,445,547	103,859	-4,342,775	2.14	0.83	0.81	
6	219,120,595	199,808,258	-29,010	-12,952,661	6.18	1.53	2.65	
6	209,528,719	201,754,124	53,979	-1,752,947	0.85	0.57	1.33	
7	206,464,448	199,279,743	6,493	-27	8.00	1.57	5.07	
8	192,220,181	195,963,461	-123,806	-2,725,769	1.40	0.59	1.42	
9	198,527,012	213,455,285	-36,658	-1,145,863	0.56	0.60	1.35	
10	213,409,565	203,615,927	45,386	-18	0.00	0.98	1.76	
11	228,347,202	200,893,577	-62,452	-3,438,408	1.60	0.53	1.59	
12	216,246,117	201,349,509	8,161	-9,213,791	4.41	1.14	1.49	
13	238,630,060	204,501,794	161,136	-11,683,244	5.27	0.95	1.04	
14	243,012,996	204,018,050	61,763	-1,137,917	0.51	0.55	0.89	
15	215,662,941	193,068,521	-11,957	-3,358,097	1.64	0.57	1.02	
16	208,642,886	202,095,060	- 10,900	-7,032,201	3.42	0.91	1.75	
17	208,277,821	209,042,211	71,522	9	0.00	0.68	2.23	
18	236,205,635	214,293,944	29,417	-6,427,636	2.85	0.78	2.49	
19	231,222,067	195,398,243	9,175	-11,513,415	5.40	0.87	1.28	
20	209,924,221	187,696,344	-76,440	-22	0.00	0.92	1.43	
21	225,225,699	185,135,717	83,405	-5,028,541	2.45	0.94	1.81	
22	234,163,965	173,934,587	16,286	-7,812,636	3.83	1.31	1.14	
23	244,477,050	186,810,093	80,137	-8,073,569	3.74	1.38	1.36	
24	247,500,792	206,122,535	203,893	-6,633,230	2.92	1.02	1.43	
25	253,094,372	204,432,401	182,126	-3,473,134	1.52	1.21	1.10	
26	243,749,465	209,165,999	218,818	-137	0.00	2.23	1.07	
27	223,092,390	205,840,908	84,520	-16,437,341	7.66	2.21	2.17	
28	226,820,381	202,440,532	53,329	-5,221,466	2.43	2.01	2.02	
29	206,316,657	200,861,090	17,887	-7,128,915	3.50	1.09	1.16	
30	206,170,834	201,045,120	-61,181	-4,878,641	2.40	0.66	1.58	
31	181,694,374	206,578,440	87,624	1,084,655	0.56	0.84	1.08	
Average	·I				2.36	1.18	1.85	
Community Avg % does not include those shippers whose Abs % Imbalance > 189 % and/or throughput < 1 g/Mh								

Shipper Imbalance Percentage

SHIPPER A

January 2005 6-Absolute Percentage Imbalance з 2 8 9 10 11 12 13 14 15 16 17 18 19 20 21 22 23 24 25 26 27 28 29 30 31 4 5 6 7 3 Gas Flow Day For Month Janua ry 2005 Shipper Imbalance % --- Community Average % --- Community Imblance %

Note : Community Average % is the arithmetic mean of all shipper Imbalance % on a day Community Imbalance % = 100 * Sum(absolute shipper imbalances) / Sum(shipper throughputs)

NCORM

Report No; SORM06	Area of Reporting: Shipper	{	Deleted: os
	Operations] {	Formatted: Font: 11 pt
Title of Report: Daily Cashout Quanti	ties Report) (Formatted: Font: 11 pt
The of Report. Daily Cashout Quant			Formatted: Font: 11 pt
1. Brief Description:	(¹)	()	Formatted: Font: 11 pt
			Formatted: Font: 11 pt
•	e Shipper's imbalance quantity that exist within given	(Formatted: Font: 11 pt
tolerances and are subject to charges	or payments.), í	Formatted: Font: 11 pt
It can be used to monitor the frequenc	y and magnitude of imbalances that are cashed out.	$\frac{1}{2}$	Formatted: Font: 11 pt
		`\[Formatted: Justified
2. Details:		Í	Formatted: Font: 11 pt

The table in the report shows - on a daily basis - the Imbalance Quantity, the Imbalance Tolerance Quantity [ITQ] (both with and without the NDM Forecast Deviation), Cashout Quantities (for the two Phase 2 Imbalance Tranches), Payments or Charges, and finally the Community Total Payments and Charges for comparison purposes. It also gives the Absolute Tolerance Quantity [ATQ], which is currently set at 0 kWh for all Shippers. Prior to ATQ being set to 0 kWh on 1st April 2001, ATQ was set at 219600 kWh for all shippers.

The ITQ is now set to zero and therefore the ITQ inc. F<u>ore</u>cast. Deviation column is always zero. No imbalances are now cashed out at SAP (SMP's are always used) and therefore the 1st Tranche @ SAP Qty column is also always zero.

If the imbalance is positive (i.e. the Shipper has delivered more gas into the system than they have taken out), then the additional gas is bought by National Grid. This gas falls into the Second Imbalance Tranche and is bought at the System Marginal Price [SMP] sell price for the day. This is shown as a payment to the Shipper.

If the imbalance is negative (i.e. the Shipper has under delivered into the system so their outputs are greater than their inputs), then the additional gas is sold by National Grid. This gas is sold at the System Average Price [SAP] for that day. This is shown as a charge to the Shipper.

3. Distribution:

The report will be available on the Shipper Information Service database each month at M+30.

4. Production Schedule:

The report will be generated and published to the Shipper Information Service database by M+30.

Formatted: Font: 11 pt

Deleted:

Daily Cashout Quantities

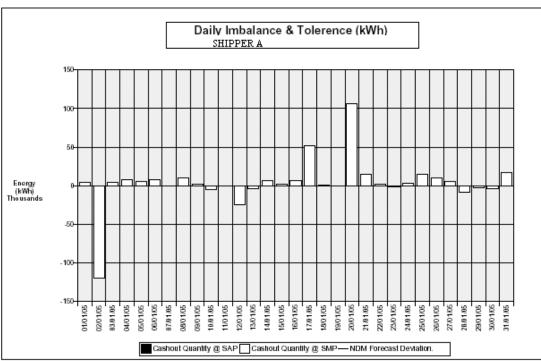
SHIPPER A

January 2005

Gas Day	imbalance Qty (kWh)	ITQ exc. NDM Fcast Deviation (KWh)	NDM Feast Deviation (kWh)	ITQ inc. NDM Feast Deviation (kWh)	1st Tranche @SAP Qty (KWh)	2nd Tranche @SMP Qty (kWh)	Charge / (Payment)(£)	Comm Total Payments(£)	Comm Total Charges (£)
01	382,258	0	0	0	0	382,258	(2,804)	(775,234)	374,402
02	(11,944,770)	0	0	0	0	(11,944,770)	126,352	(166,883)	814,514
03	373,636	0	0	0	0	373,636	(3,655)	(251,530)	228,009
-04	793,869	0	0	0	0	793,869	(7,643)	(341,951)	162,227
05	543,966	0	0	0	0	543,966	(5,369)	(58,771)	682,567
06	763,631	0	0	0	0	763,631	(7,371)	(172,032)	82,429
07	4,407	0	0	0	0	4,407	(41)	(672,402)	17,162
08	969,787	0	0	0	0	969,787	(9,353)	(73,395)	441,049
09	238,447	0	0	0	0	238,447	(2,214)	(165,662)	63,227
10	(463,409)	0	0	0	0	(463,409)	4,443	(252,009)	20,604
11	(44,174)	0	0	0	0	(44,174)	444	(37,640)	289,583
12	(2,467,524)	0	0	0	0	(2,467,524)	24,621	(139,204)	345,407
13	(443,516)	0	0	0	0	(443,516)	4,528	(488,042)	338,936
14	667,315	0	0	0	0	667,315	(6,332)	(212,262)	166,065
15	190,294	0	0	0	0	190,294	(1,722)	(111,391)	102,630
16	680,486	0	0	0	0	680,486	(6,201)	(226,614)	129,413
17	5,172,188	0	0	0	0	5,172,188	(48,401)	(374,516)	23,624
18	83,752	0	0	0	0	83,752	(813)	(149,451)	215,238
19	15,460	0	0	0	0	15,460	(146)	(74,962)	294,941
20	10,668,098	0	0	0	0	10,668,098	(99,192)	(220,057)	286,879
21	1,468,304	0	0	0	0	1,468,304	(13,693)	(304,249)	83,960
Z2	174,275	0	0	0	0	174,275	(1,627)	(57,390)	483,926
23	(160,911)	0	0	0	0	(160,911)	1,688	(695,302)	203,545
24	342,150	0	0	0	0	342,150	(3,648)	(602,123)	209,191
25	1,483,931	0	0	0	0	1,483,931	(15,697)	(538,745)	107,681
26	974,556	0	0	0	0	974,556	(9,410)	(402,628)	134,214
27	525,097	0	0	0	0	525,097	(5,056)	(258,893)	373,455
28	(834,200)	0	0	0	0	(834,200)	8,289	(50,758)	249,387
29	(248,992)	0	0	0	0	(248,992)	2,485	(129,018)	317,084
30	(378,196)	0	0	0	0	(378, 196)	3,768	(96,248)	230,187
31	1,736,206	0	0	0	0	1,736,206	(16,183)	(326,645)	58,600
Total			•	•			(£89,955)	(£8,425,926)	£7,522,136

ATQ Value = 0 kWh

UNCORM



January 2005

<u>U</u>NCORM

Report No; SORM16	ea of Reporting: Shipper	Deleted: s
	Operations	Formatted: Font: 11 pt
Title of Report: Monthly Balance Financial Pos	sition	Formatted: Font: 11 pt
		Formatted: Font: 11 pt
1. Brief Description:	····· ·······························	Formatted: Font: 11 pt
		Formatted: Font: 11 pt
This report shows individual shippers key fina		Formatted: Font: 11 pt
can be used to monitor the shipper's exposure	to energy balancing snippers, charges.	Formatted: Font: 11 pt
2. Details:		Formatted: Font: 11 pt
		Formatted: Justified
The report shows the shipper's daily charge		Deleted: shippers
cumulative imbalance cashout, scheduling cha		Formatted: Font: 11 pt
payments, and PRI charges. The net total daily	charge or payment is calculated.	Deleted: shippers
The report also shows the shipper's month	end charges and payments: month end	Formatted: Font: 11 pt
cumulative imbalance cashout, and basic neutri		Formatted: Font: 11 pt
		Formatted: Font: 11 pt
The grand total charge or payment is calculated	1.	
3. Distribution:		
This report will be available on the Shipper Info	rmation Service each month at M+30.	

4. Production Schedule:

The report will be generated and published to the Shipper Information Service database by M+30.

Monthly Financial Position

Not Total(6)	PRI Charge(E)	DHA Exit Sched. Charge(E)	Exit Sched. Gluarge(E)	Entry Schod. Charge(K)	Baily Inbalance Gashout Bue National Grid Gas(E)	Dailyinbalance Cashsut Dae Shipper(E)	Caes Day	
1.30,5	a	0	4 12	D	130,124	0	1	
(66,22	a	0	1 27	4,537	a	(00,500)	2	
[5:1,72	a	0	70	D	a	(51,796)	3	
(6-D,46	a	a	2 78	341	a	(81,085)	4	
[11.1,97	a	a	2.25	D	a	(111,202)	5	
[1,87	a	a	705	502	a	(3,239)	8	
564,8	a	a	7.04	15,458	5-48,719	0	π	
356,4	a	0	5 25	4,942	350,980	0	в	
364,0	a	0	7.82	5,405	357,884	0	9	
[3.8,27	a	0	300	53	a	(35,717)	90	
-10,3	a	0	8.11	D	9,585	0	11	
[12 1,36	a	0	2900	D	a	(121,881)	12	
(0.5,60	a	a	6.52	1,246	a	(67,549)	13	
162,8	a	0	4 20	13,272	148,074	0	14	
1.11/4	a	0	2:00	95	111,009	0	15	
0,4	a	a	162	D	6,229	0	16	
[286,62	a	0	361	187	a	(287, 170)	17	
[10-6,83	a	9	449	92	a	(109, 249)	12	
3	a	0	3.65	111	a	(180)	12	
2,75	a	0	3.43	D	a	(3,102)	20	
-	a	a	1,114	163	a	(799)	21	
[114,23	a	a	731	D	a	(114,968)	22	
4,0	a	0	4.05	4,142	100	0	23	
(04,53	a	a	50	2,899	a	(97,463)	24	
[19,05	g	9	2 15	4,797	g	(23,977)	25	
25,11	a	a	160	2,354	32,605	a	26	
1 19,12	a	0	72	1,576	117,489	a	27	
76,9	a	a	-40	255	76,669	a	25	
Ð	a	0	905	1,592	a	(1,180)	29	
150	a	a	1 52	207	a	(925)	30	
[100,11	a	a	3 72	2,345	a	(111,832)	31	
897,70	0	0	12,039	66,533	1,892,408	(1,273,184)	Total	
(61.7,53	harges	ncing Heatrality C	Easter 1					
	2	GF Caskout Intelance						

UNCORM

Report No: SORM24	Area of Reporting: Shipper		Formatted: Font: 11 pt
A-1451-1511-151-151-151-151-151-151-151-1	Operations		Formatted: Font: 11 pt
Title of Demonts Delay size Newtonliky			Formatted: Font: 11 pt
Title of Report: Balancing Neutrality	~~~~~~~~~~~~~~~~~~~~~~~~~~~~~~~~~~~~~~~		Formatted: Font: 11 pt
1. Brief Description:	×		Formatted: Font: 11 pt
			Formatted: Font: 11 pt
This report shows the balancing neutrality charge of the month. The report relates to the Balanci			Formatted: Font: 11 pt
Network code.	ing legime under Flase 2 of the Onitorni	γ	Formatted: Font: 11 pt
		Ì	Formatted: Justified
The aim of the table is to enable the shipper to charges through the month.	monitor the amount of balancing neutrality		
2. Details:			
The report shows the rate for the day (and wheth	ner the rate is capped), the shipper's inputs		Deleted: shippers
and outputs for each day, and the resulting Balan			Formatted: Font: 11 pt
The Unit Daily Neutrality Amount is calculated as the sum of system inputs and outputs. The neutr charges or revenues, imbalance cashouts, sc charges and other adjustment amounts descri Network code.	ality amount for the day includes balancing heduling charges, unauthorised gas flow		
A flag shows whether the rate has been capped. where this would result in a payment to Nationa added to the neutrality amount for the following da	I Grid. Any shortfall is carried forward and		
The rate is multiplied by the sum of the shipper charge or payment.	's inputs and outputs on the day to give a		Formatted: Font: 11 pt
The total charges and payments for the month are	e also shown.		
3. Distribution:			
The report will be available on the Shipper Info M+30.	ormation Service Database each month at		
4. Production Schedule:			
The report will be generated and published to the	Shipper Information Service at M+30.		

Formatted: Font: 11 pt

Balancing Neutrality

SHIPPER A

For the Period 01/01/2005 to 31/01/2005

For the Period	01/01/2005 to	31/01/2005				
Gas Day	Rate p/kWh	Cap Flag (Y/N)	Total Outputs	Total Inputs	Charge (£)	Rebate (£)
01	0.0029740122	N	0	34,185,454	1,016.68	0.00
02	-0.0080198007	N	0	26,933,332	0.00	-2,160.00
03	0.0001119968	N	0	25,056,205	28.06	0.00
04	0.0022160919	N	0	26,419,468	585.48	0.00
05	-0.0090645125	N	0	28,676,022	0.00	-2,312.58
06	0.0010309496	N	0	28,017,697	288.85	0.00
07	0.0090015268	N	0	26,598,364	2,394.26	0.00
08	-0.0052716373	N	0	26,277,403	0.00	-1,385.25
09	0.0012310191	N	0	25,497,278	313.88	0.00
10	0.0015937587	N	0	33,737,801	537.70	0.00
11	-0.0037189737	N	0	34,128,231	0.00	-1,269.22
12	-0.0028367972	N	0	33,029,222	0.00	-936.97
13	0.0016594334	N	0	33,468,843	555.39	0.00
14	0.0004666989	N	0	31,779,354	148.31	0.00
15	-0.0000824092	N	0	30,332,957	0.00	-25.00
16	0.0011420744	N	0	24,178,447	276.14	0.00
17	0.0034974122	N	0	18,258,353	638.57	0.00
18	-0.0009211214	N	o	24,705,976	0.00	-227.57
19	-0.0029359664	N	0	27,167,803	0.00	-797.64
20	-0.0010568152	N	o	20,016,828	0.00	-211.54
21	0.0026538610	N	o	16,678,717	442.63	0.00
22	-0.0056069317	N	0	25,057,673	0.00	-1,404.97
23	0.0058401508	N	o	25,790,294	1,506.19	0.00
24	0.0027605493	N	0	25,643,826	707.91	0.00
25	0.0025986280	N	0	28,632,198	744.04	0.00
26	-0.0049169379	N	0	22,713,097	0.00	-1,116.79
27	-0.0070434756	N	0	25,525,375	0.00	-1,797.87
28	-0.0089510817	N	o	30,831,207	0.00	-2,759.73
29	-0.0027257459	N	o	30,771,784	0.00	-838.76
30	-0.0019788986	N	o	28,838,312	0.00	-570.68
31	0.0034952039	N	o	29,589,146	1,034.20	0.00

Report No: SORM25	Area of Reporting: Shipper		Deleted: s
	Operations		Formatted: Font: 11 pt
Title of Report: Entry Capacity Booking			Formatted: Font: 11 pt
The of Report. Entry Dapacity Dooking			Formatted: Font: 11 pt
			Formatted: Font: 11 pt
1. Brief Description:			Formatted: Font: 11 pt
This report above the chipper's consein	overrup et en entry point (terminel er eterage		Formatted: Font: 11 pt
	overrun at an entry point (terminal or storage to monitor the shippers overrun charges.		Formatted: Font: 11 pt
idolity) during the month. It out be used			Formatted: Font: 11 pt
2. Details:			Formatted: Font: 11 pt
4			Formatted: Font: 11 pt
	per's net capacity (including Long Term Firm, Long <u>nterruptible</u> and Traded), the allocated flow, overrun		Formatted: Font: 11 pt
quantity and overrun percentage.			Formatted: Font: 11 pt
	the allocated flow exceeds the net capacity on the		Formatted: Font: 11 pt
day. The overrun quantity is also express			Formatted: Font: 11 pt
			Formatted: Font: 11 pt
3. Distribution:			Deleted: shippers
This report will be available on the Shipp	er Information Service database each month at		Formatted: Font: 11 pt
M+30.			Deleted: Interruptable
			Deleted: ¶
4. Production Schedule:			

The report will be produced and published to the Shipper Information Service Database at M+30.

Formatted: Justified

Entry Capacity Booking

All figures in kWh

JANUARY 2005

								,	ui ngures in kwn
Gas Day	LTF Capadiy	DF Capacity	DI Capacity (Scaled)	Firm Trade Capacity	Interruptible Trade Capacity (Scaled)	DB Capacity	Net EOD Capacity	Total Allocation	Overrun
01/01/2005	27,535,413	0	0	0	0	0	27,535,413	16,126,302	
02/01/2005	27,535,413	0	0	0	0	0	27,535,413	26,802,109	
03/01/2005	27,535,413	0	0	8,792,130	0	0	36,327,543	35,567,295	
04/01/2005	27,535,413	0	0	0	0	0	27,535,413	26,771,137	
05/01/2005	27,535,413	0	0	20,514,970	0	0	48,050,383	47,283,051	
06/01/2005	27,535,413	0	0	0	0	0	27,535,413	26,715,442	
07/01/2005	27,535,413	0	0	0	0	0	27,535,413	26,633,220	
03/01/2005	27,535,413	0	D	0	0	0	27,535,413	24,371,189	
09/01/2005	27,535,413	0	0	0	0	0	27,535,413	22,298,152	
10/01/2005	27,535,413	480,880	0	0	0	0	27,935,413	27,003,567	
11/01/2005	27,535,413	0	759,542	0	0	0	28,294,955	27,033,706	
12/01/2005	27,535,413	0	3,231,854	0	0	0	30,767,267	27,505,929	
13/01/2005	27,535,413	0	D	0	0	0	27,535,413	26,820,373	
14/01/2005	27,535,413	0	0	0	0	0	27,535,413	26,749,509	
15/01/2005	27,535,413	0	Ð	0	0	0	27,535,413	26,711,137	
16/01/2005	27,535,413	0	0	0	0	0	27,535,413	26,656,067	
17/01/2005	27,535,413	0	0	0	0	0	27,535,413	26,709,817	
18/01/2005	27,535,413	0	0	0	0	0	27,535,413	25,316,206	
19/01/2005	27,535,413	0	0	0	0	0	27,535,413	26,596,692	
20/01/2005	27,535,413	0	0	0	0	0	27,535,413	26,779,956	
21/01/2005	27,535,413	0	0	0	0	0	27,535,413	26,771,623	
21/01/2005	27,535,413	0	0	0	0	0	27,535,413	26,622,456	
23/01/2005	27,535,413	0	0	0	0	0	27,535,413	7,992,871	
24/01/2005	27,535,413	0	3,011,931	0	0	0	30,547,344	9,085,510	
25/01/2005	27,535,413	0	3,019,554	0	0	0	30,554,967	11,938,372	
26/01/20051	27,535,413	0	2,562,745	0	0	0	30,098,158	28,987,248	
27/01/2005	27,535,413	0	Ð	0	0	0	27,535,413	26,956,901	
28/01/2005	27,535,413	0	111,907	0	0	0	27,647,320	27,062,248	
29/01/2005	27,535,413	0	0	0	0	0	27,535,413	26,935,304	
30/01/2005	27,535,413	0	0	0	0	0	27,535,413	17,196,780	
31/01/2005	27,535,413	0	0	0	0	0	27,535,413	14,901,203	
Total	853,597,803	400,000	12,697,533	29,307,100	0	0	896,002,436	770,901,472	

UNCORM

Report No; SORM26	Area of Reporting: Shipper		Deleted: s
	Operations		Formatted: Font: 11 pt
Title of Report: Extent of Capacity T	rading		Formatted: Font: 11 pt
			Formatted: Font: 11 pt
1. Brief Description:			Formatted: Font: 11 pt
			Formatted: Font: 11 pt
	h the shipper has traded entry and firm DM exit capacity		Formatted: Font: 11 pt
	sed to monitor the shipper's entry and exit capacity trading verability capacity trading are not included in this report.	-	Formatted: Font: 11 pt
activity. Storage space and deliverat			Formatted: Font: 11 pt
2. Details:			Formatted: Justified
		Ì,	Formatted: Font: 11 pt

The report shows the number of requests, offers and deals for normal (not prearranged) trades, and the number of deals for prearranged trades for each shipper over the month.

3. Distribution:

This report will be available each month on the Shipper Information Service database at M+15.

4. Production Schedule:

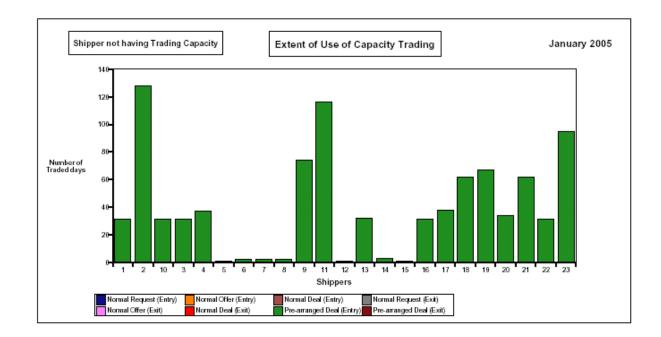
The report will be generated and published to the Shipper Information Service Database at M+15.

Deleted: s
Formatted: Font: 11 pt
Formatted: Justified
Formatted: Font: 11 pt

Extent of Capacity Trading

January 2005

Shipper I.D.	Entry Normal Trade Request:	Entry Normal Trade Offer	Entry Normal Trade Deal	Exit Normal Trade Request:	Exit Normal Trade Offer	Exit Normal Trade Deal	Entry Pre-arranged Trade Deal	Exit Pre-arranged Trade Deal
1	0	0	0	0	0	0	31	0
2	0	0	0	0	0	0	128	0
3	0	0	0	0	0	0	31	0
4	0	0	0	0	0	0	37	0
5	0	0	0	0	0	0	1	0
6	0	0	0	0	0	0	2	0
7	0	0	0	0	0	0	2	0
8	0	0	0	0	0	0	2	0
9	0	0	0	0	0	0	74	0
10	0	0	0	0	0	0	31	0
11	0	0	0	0	0	0	116	0
12	0	0	0	0	0	0	1	0
13	0	0	0	0	0	0	32	0
14	0	0	0	0	0	0	3	0
15	0	0	0	0	0	0	1	0
16	0	0	0	0	0	0	31	0
17	0	0	0	0	0	0	38	0
18	0	0	0	0	0	0	62	0
19	0	0	0	0	0	0	67	0
20	0	0	0	0	0	0	34	0
21	0	0	0	0	0	0	62	0
22	0	0	0	0	0	0	31	0
23	0	0	0	0	0	0	95	0
TOTAL	0	0	0	0	0	0	912	0



UNCORM

Report No; SORM31	Area of Reporting: Shipper		Deleted: s
	Operations		Formatted: Font: 11 pt
Title of Report: NTS Exit Capacity Bookin			Formatted: Font: 11 pt
	<u>'9</u>		Formatted: Font: 11 pt
1. Brief Description:			Formatted: Font: 11 pt
			Formatted: Font: 11 pt
	shippers exit capacity, total allocation and allocation in excess		Formatted: Font: 11 pt
of <u>capacity</u> .			Formatted: Font: 11 pt
2. Details:			Formatted: Font: 11 pt
			Formatted: Justified
	y net capacity (for the month). This is the booked		Deleted: capacity .
	apacity trades for the day. It also shows the daily allocated flow (for the the shipper. Allocation in excess of capacity quantity is the amount by ow exceeds the booked capacity on the day for a given Exit Zone(s) for	1000	Deleted: shippers
,			Formatted: Font: 11 pt
Firm DM Supply Points or relevant NTS Co			

3. Distribution:

This report will be available each month on the Shipper Information Service database at M+15.

4. Production Schedule:

The report will be generated and published to the Shipper Information Service database at M+15.

SHIPPER A

Exit Capacity Booking

OUTPUT POLITI

January 2005

Gas Day	Net Capacity (KWh)	Total Allocation (KWh)	Allocation in Excess of Capacity (kWh)
1	26,800,000	22,601,458	n/s
2	26,800,000	22,559,742	n/a
3	26,800,000	22,555,188	n/a
4	26,800,000	22,622,485	n/a
5	26,800,000	22,587,350	n/a
6	26,800,000	22,546,815	n/a
7	26,800,000	22,249,744	n/a
8	26,800,000	22,544,544	n/a
9	26,800,000	22,196,884	n/a
10	26,800,000	22,398,604	n/a
11	26,800,000	22,386,956	n/a
12	26,800,000	22,566,025	n/a
13	26,800,000	22,533,911	n/s
14	26,800,000	22,376,121	n/a
15	26,800,000	22,211,624	n/a
16	26,800,000	22,453,313	n/a
17	26,800,000	22,483,327	n/a
18	26,800,000	22,553,462	n/a
19	26,800,000	22,488,278	n/s
20	26,800,000	22,433,287	n/a
21	26,800,000	22,634,850	n/a
22	26,800,000	22,588,484	n/a
23	26,800,000	22,573,872	n/s
24	26,800,000	22,621,425	n/a
25	26,800,000	22,755,226	n/a
26	26,800,000	23,780,229	n/s
27	26,800,000	22,987,592	n/a
28	26,800,000	22,796,289	n/s
29	26,800,000	23,189,713	n/a
30	26,800,000	23,114,170	n/:
31	26,800,000	22,463,544	n/s
		700.854.512	

Deleted: ----

Formatted: Normal

UNCORM

Page 4: [1] Formatted	Nick Reeves	02/10/2009 09:24:00
Font: 11 pt		
Page 4: [2] Formatted	Nick Reeves	18/09/2009 10:04:00
Justified		
Page 4: [3] Deleted	Nick Reeves	18/09/2009 10:04:00
Page 4: [3] Deleted C	Nick Reeves	18/09/2009 10:33:00
Page 4: [3] Deleted	Nick Reeves	18/09/2009 10:35:00
data		
Page 4: [3] Deleted	Nick Reeves	18/09/2009 10:35:00
Page 4: [4] Formatted	Nick Reeves	18/09/2009 10:04:00
Font: Arial, 11 pt		
Page 4: [5] Formatted	Nick Reeves	18/09/2009 10:04:00
	el: 1 + Aligned at:	0.63 cm + Tab after: 1.27 cm
Indent at: 1.27 cm		
Page 4: [6] Formatted	Nick Reeves	02/10/2009 09:24:00
Font: 11 pt		
Page 4: [7] Formatted	Nick Reeves	02/10/2009 09:24:00
Font: Arial, 11 pt		
Page 4: [8] Formatted	Nick Reeves	18/09/2009 10:04:00
Font: 11 pt		
Page 4: [9] Formatted	Nick Reeves	18/09/2009 10:04:00
Justified		
Page 4: [10] Formatted	Nick Reeves	29/09/2009 10:25:00
Justified, Bulleted + Lev	el: 1 + Aligned at:	0.63 cm + Tab after: 1.27 cm
Indent at: 1.27 cm		
Page 4: [11] Formatted	Nick Reeves	02/10/2009 09:24:00
Font: Arial, 11 pt		
Page 4: [12] Formatted	Nick Reeves	02/10/2009 09:24:00
Font: 11 pt		
Page 4: [13] Formatted	Nick Reeves	02/10/2009 09:24:00
Font: Arial, 11 pt		
Page 4: [13] Formatted	Nick Reeves	02/10/2009 09:24:00
Font: 11 pt		
Page 4: [14] Formatted	Nick Reeves	29/09/2009 10:25:00
		1.9 cm + Tab after: 2.54 cm +
Indent at: 2.54 cm	J	
Page 4: [15] Formatted	Nick Reeves	02/10/2009 09:24:00
Font: Arial, 11 pt	NICK ICEVES	027 107 2007 07.24.00
Page 4: [15] Formatted	Nick Reeves	29/09/2009 10:25:00
rage 4. [15] i offiatteu	MICK REEVES	29/09/2009 10:23:00

Font: 11 pt

Page 4: [16] Formatted	Nick Reeves	18/09/2009 10:04:00
Indent at: 2.54 cm	el: 2 + Alighed di: 1	.9 cm + Tab after: 2.54 cm +
Page 4: [17] Deleted Items of Operation	Nick Reeves Dinal data which	18/09/2009 10:51:00
Page 4: [18] Formatted Font: Arial, 11 pt	Nick Reeves	02/10/2009 09:24:00
Page 4: [18] Formatted Font: 11 pt	Nick Reeves	02/10/2009 09:24:00
Page 4: [18] Formatted Font: Arial, 11 pt	Nick Reeves	02/10/2009 09:24:00
Page 4: [19] Formatted Font: 11 pt	Nick Reeves	02/10/2009 09:24:00
Page 4: [19] Formatted Font: Arial, 11 pt	Nick Reeves	02/10/2009 09:24:00
Page 4: [20] Formatted Font: 11 pt	Nick Reeves	02/10/2009 09:24:00
Page 4: [21] Deleted and are publishe Data area.	Nick Reeves ed on the National Gri	18/09/2009 10:53:00 d Website within the Operational
Page 4: [22] Formatted Font: Arial, 11 pt	Nick Reeves	02/10/2009 09:24:00
Page 4: [22] Formatted Font: 11 pt	Nick Reeves	02/10/2009 09:24:00
Page 4: [23] Formatted	Nick Reeves	18/09/2009 10:04:00
Justified, Bulleted + Lev Indent at: 2.54 cm	el: 2 + Aligned at: 1	.9 cm + Tab after: 2.54 cm +
Page 4: [24] Formatted Font: Arial, 11 pt	Nick Reeves	02/10/2009 09:24:00
Page 4: [25] Formatted Justified, Indent: Left:	Nick Reeves	22/09/2009 13:11:00
Page 4: [26] Formatted Font: 11 pt	Nick Reeves	22/09/2009 13:11:00
Page 4: [27] Formatted Justified	Nick Reeves	18/09/2009 10:04:00
Page 4: [28] Formatted Font: 11 pt	Unknown	
Page 4: [29] Formatted Font: 11 pt	Nick Reeves	02/10/2009 09:25:00
Page 4: [30] Formatted	Nick Reeves	18/09/2009 10:04:00

-		• •	•	
- 1 -	10+	1+	ied	
J	u 3 I	•	1eu	

JUSTIFIED		
Page 4: [31] Formatted	Unknown	
Font: 11 pt		
Page 4: [32] Formatted	Nick Reeves	02/10/2009 09:25:00
Font: 11 pt		
Page 4: [33] Formatted	Unknown	
Font: 11 pt		
Page 4: [34] Formatted	Nick Reeves	18/09/2009 11:57:00
Font: Comic Sans MS, 11 pt		
Page 4: [35] Formatted	Nick Reeves	18/09/2009 11:57:00
Default, Left, Indent: Left	: 0 cm, First line:	0 cm
Page 4: [36] Formatted	Nick Reeves	18/09/2009 10:04:00
Justified		
Page 4: [37] Formatted	Nick Reeves	02/10/2009 09:24:00
Font: 11 pt		
Page 4: [38] Formatted	Nick Reeves	18/09/2009 10:04:00
Justified		
Page 4: [39] Deleted	Nick Reeves	18/09/2009 10:36:00
Se	NICK REEVES	10/07/2007 10.38.00
Page 4: [39] Deleted	Nick Reeves	18/09/2009 11:01:00
and the data items published v	ia the internet	
Page 4: [40] Formatted	Unknown	
Font: 11 pt		
Page 4: [41] Formatted	Nick Reeves	02/10/2009 09:24:00
Font: 11 pt		
Page 4: [42] Formatted	Nick Reeves	18/09/2009 10:04:00
Justified		
Page 4: [43] Deleted	Nick Reeves	18/09/2009 14:47:00
contained in the reports		
Page 5: [44] Formatted	Nick Reeves	29/09/2009 10:43:00
Font: Comic Sans MS		
Page 5: [45] Formatted	Nick Reeves	29/09/2009 10:43:00
Default		
Page 5: [46] Formatted	Nick Reeves	18/09/2009 10:04:00
Justified		
Page 5: [47] Formatted	Nick Reeves	18/09/2009 10:04:00
Font: 11 pt		
Page 5: [48] Formatted	Nick Reeves	18/09/2009 11:57:00
Font: Comic Sans MS		
Page 5: [49] Formatted	Nick Reeves	18/09/2009 11:57:00
Default, Indent: Left: 0 ci		

Page 5: [50] Formatted	Nick Reeves	18/09/2009 10:04:00
Justified		
Page 5: [51] Formatted	Unknown	
Font: 11 pt		
Page 5: [52] Deleted	Nick Reeves	18/09/2009 11:03:00
4.1 Shipper Operations Rep		
(
Page 5: [53] Formatted	Nick Reeves	02/10/2009 09:25:00
Font: 11 pt		
•		
Page 5: [54] Formatted	Nick Reeves	18/09/2009 10:04:00
Justified		
Page 5: [55] Formatted	Unknown	
Font: 11 pt		
·	Niele De sure	10/00/0000 11 0/ 00
Page 5: [56] Formatted	Nick Reeves	18/09/2009 11:06:00
Font: Bold		
Page 5: [57] Formatted	Nick Reeves	18/09/2009 11:06:00
Font: Bold		
Page 5: [58] Formatted	Unknown	
Font: Bold	UNKNOWN	
Page 5: [59] Formatted	Unknown	
Font: 11 pt		
Page 5: [60] Formatted	Nick Reeves	02/10/2009 09:25:00
Font: 11 pt		
Page 5: [61] Formatted	Nick Reeves	18/09/2009 11:17:00
-		18/09/2009 11:17:00
Indent: Left: 0.74 cm, H	anging: 0.03 cm	
Page 5: [62] Change	Nick Reeves	18/09/2009 11:17:00
Formatted Bullets and Nu	umbering	
Page 5: [63] Formatted	Unknown	
Font: 11 pt		
•		
Page 5: [64] Formatted	Nick Reeves	18/09/2009 11:06:00
Font: Bold		
Page 5: [65] Formatted	Nick Reeves	18/09/2009 11:06:00
Font: Bold		
Dago E: [66] Formattad	Unknown	
Page 5: [66] Formatted Font: Bold	Unknown	
Page 5: [67] Formatted	Unknown	
Font: 11 pt		
Page 5: [68] Formatted	Nick Reeves	02/10/2009 09:25:00
Font: 11 pt		
•		
Page 5: [69] Formatted	Nick Reeves	18/09/2009 11:17:00
Indent: Left: 0.63 cm, H	anging: 0.63 cm	

	Niele De core		10/00/0000 11 17 00
Page 5: [70] Change Formatted Bullets and Numbe	Nick Reeves ering		18/09/2009 11:17:00
Page 5: [71] Formatted	Unknown		
Font: 11 pt	Chikitown		
Page 5: [72] Formatted	Nick Reeves		18/09/2009 11:57:00
Font: Comic Sans MS, 11 pt			
Page 5: [73] Formatted	Nick Reeves		18/09/2009 11:57:00
Default, Left, Indent: Left:	0 cm, First line:	0 cm	
Page 5: [74] Formatted	Nick Reeves		18/09/2009 10:04:00
Justified			
Page 5: [75] Formatted	Nick Reeves		18/09/2009 10:04:00
Font: 11 pt			
Page 5: [76] Deleted	Nick Reeves		18/09/2009 11:03:00
See individual attachments			
Page 5: [77] Formatted	Unknown		
Font: 11 pt			
Page 5: [78] Formatted	Nick Reeves		02/10/2009 09:25:00
Font: Arial, 11 pt			
Page 5: [79] Formatted	Nick Reeves		18/09/2009 11:39:00
Default, Left, Indent: Left:	0 cm, First line:	0 cm	
Page 5: [80] Change	Unknown		
Field Code Changed			
Page 5: [81] Formatted	Nick Reeves		02/10/2009 09:25:00
Font: 11 pt			
Page 5: [81] Formatted	Nick Reeves		02/10/2009 09:25:00
Font: 11 pt			
Page 5: [81] Formatted	Nick Reeves		18/09/2009 11:39:00
Font: 11 pt			
Page 5: [82] Formatted	Nick Reeves		02/10/2009 09:25:00
Font: 11 pt			
Page 5: [83] Change	Unknown		
Field Code Changed			
Page 5: [84] Formatted	Nick Reeves		02/10/2009 09:25:00
-			
·	Niek Deevee		02/10/2000 00:25:00
	NICK REEVES		02/10/2009 09:25:00
Page 5: [84] Formatted	Nick Reeves		18/09/2009 11:39:00
Font: Arial, 11 pt			
Page 5: [85] Formatted	Nick Reeves		18/09/2009 11:39:00
Font: 11 pt			
Page 5: [86] Formatted	Nick Reeves		22/09/2009 13:19:00
Page 5: [84] Formatted Font: 11 pt, Font color: Black Page 5: [84] Formatted Font: 11 pt Page 5: [84] Formatted Font: Arial, 11 pt Page 5: [85] Formatted			
9 L J . 0			

Font: 1	1 p	t
---------	-----	---

Pont: 11 pt		
Page 5: [87] Formatted	Nick Reeves	22/09/2009 13:19:00
Indent: Left: 0 cm, First li	ne: 0 cm	
Page 5: [88] Formatted	Nick Reeves	02/10/2009 09:25:00
Font: Arial, 11 pt		
Page 5: [89] Formatted	Nick Reeves	22/09/2009 13:34:00
Default, Indent: Left: 0 cm	n, First line: 0 cm	
Page 5: [90] Formatted	Nick Reeves	02/10/2009 09:25:00
Font: 11 pt		
Page 5: [90] Formatted	Nick Reeves	02/10/2009 09:25:00
Font: Arial, 11 pt		
Page 5: [90] Formatted	Nick Reeves	22/09/2009 13:34:00
Font: Arial, 11 pt		
Page 5: [91] Formatted	Nick Reeves	02/10/2009 09:25:00
Font: Arial, 11 pt	NICK NCCVC3	02/10/200/07.23.00
Page 5: [91] Formatted	Nick Reeves	22/09/2009 13:34:00
Font: 11 pt	NICK REEVES	22/09/2009 13:34:00
•		
Page 5: [92] Formatted Font: Arial, 11 pt	Nick Reeves	02/10/2009 09:25:00
•		
Page 6: [93] Deleted	Nick Reeves	18/09/2009 11:07:00
Page 6: [94] Formatted	Nick Reeves	02/10/2009 09:25:00
Font: 11 pt		
Page 6: [95] Formatted	Nick Reeves	18/09/2009 11:57:00
Font: 11 pt		
Page 6: [96] Formatted	Nick Reeves	18/09/2009 11:57:00
Font: Arial, 11 pt, Bold		
Page 6: [97] Formatted	Nick Reeves	18/09/2009 11:57:00
Font: Comic Sans MS, 11 pt,		10/07/2007 11:07:00
Page 6: [98] Formatted	Unknown	
Font: Bold	OIKIOWII	
	Unknow	
Page 6: [99] Formatted Font: 11 pt	Unknown	
•		
Page 6: [100] Formatted	Nick Reeves	02/10/2009 09:25:00
Font: 11 pt		
Page 6: [101] Formatted	Unknown	
Font: 11 pt		
Page 6: [102] Formatted	Nick Reeves	18/09/2009 11:46:00
Font: Comic Sans MS, 11 pt		
Page 6: [103] Formatted	Nick Reeves	18/09/2009 11:46:00

Defau	lt,	Left
-------	-----	------

Derduit, Leri		
Page 6: [104] Formatted	Nick Reeves	02/10/2009 09:25:00
Font: 11 pt		
Page 6: [105] Formatted	Unknown	
Font: 11 pt		
Page 6: [106] Formatted	Nick Reeves	02/10/2009 09:25:00
Font: 11 pt		
Page 6: [107] Formatted	Nick Reeves	02/10/2009 09:25:00
Font: 11 pt		
Page 6: [108] Formatted	Nick Reeves	02/10/2009 09:25:00
Font: 11 pt		
Page 6: [109] Formatted	Nick Reeves	02/10/2009 09:25:00
Font: 11 pt		
Page 6: [110] Formatted	Nick Reeves	02/10/2009 09:25:00
Font: 11 pt		
Page 6: [111] Formatted	Unknown	
Font: 11 pt	••••••	
Page 6: [112] Formatted	Nick Reeves	02/10/2009 09:25:00
Font: 11 pt	NICK REEVES	02/10/2009 09.25.00
•		00/40/0000 00 05 00
Page 6: [113] Formatted	Nick Reeves	02/10/2009 09:25:00
Font: 11 pt		
Page 6: [114] Formatted	Nick Reeves	02/10/2009 09:25:00
Font: 11 pt		
Page 6: [115] Formatted	Nick Reeves	02/10/2009 09:25:00
Font: 11 pt		
Page 6: [116] Formatted	Nick Reeves	02/10/2009 09:25:00
Font: 11 pt		
Page 6: [117] Formatted	Unknown	
Font: 11 pt		
Page 6: [118] Formatted	Nick Reeves	02/10/2009 09:25:00
Font: 11 pt		
Page 6: [119] Formatted	Nick Reeves	02/10/2009 09:25:00
Font: 11 pt		
Page 6: [120] Formatted	Nick Reeves	02/10/2009 09:25:00
Font: 11 pt		
Page 6: [121] Formatted	Nick Reeves	02/10/2009 09:25:00
Font: 11 pt	INICK REEVES	02/10/2007 07.25:00
•		00/40/0000 00 07 00
Page 6: [122] Formatted	Nick Reeves	02/10/2009 09:25:00
Font: 11 pt		
Page 6: [123] Formatted	Nick Reeves	02/10/2009 09:25:00

Font: 11 pt			
Page 6: [124] Formatted	Nick Reeves	02/10/2009 09:25:00	
Font: 11 pt			
Page 6: [125] Formatted	Unknown		
Font: 11 pt			
Page 6: [126] Formatted	Nick Reeves	02/10/2009 09:25:00	
Font: 11 pt			
Page 6: [127] Formatted	Nick Reeves	02/10/2009 09:25:00	
Font: 11 pt			
Page 6: [128] Formatted	Unknown		
Font: 11 pt			
Page 6: [129] Formatted	Nick Reeves	18/09/2009 10:04:00	
Justified			
Page 6: [130] Formatted	Nick Reeves	02/10/2009 11:08:00	
Font: 12 pt			
Page 6: [131] Formatted	Nick Reeves	02/10/2009 11:08:00	
Default, Indent: Left: 0 cm, First line: 0 cm			
Page 6: [132] Deleted	Nick Reeves	18/09/2009 11:54:00	

Page 6: [133] Formatted Nick Reeves Left

18/09/2009 12:15:00