

NTS Exit (Flat) Capacity Charging Methodology

UNC Workgroup 0356 – 14th October 2011 0356 / 0356A Exit Price Analysis



Introduction

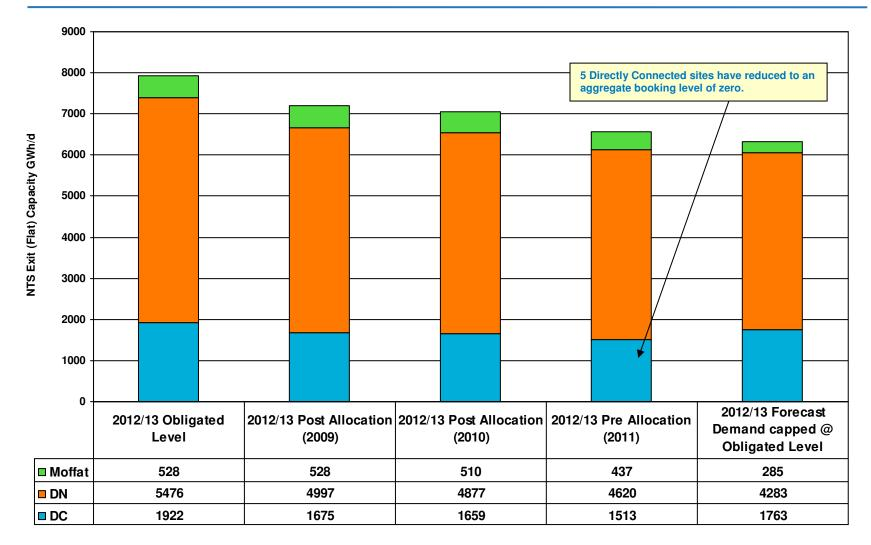
- At the 7th July 2011 UNC Modification 0356 Workgroup National Grid said it would:
 - Provide an update on the NTS Exit (Flat) Capacity booking position for Gas Year 2012/13 following the July 2011 Exit Capacity Booking Window and;
 - Show the estimated effect NTS Exit (Flat) Capacity prices for 2012/13.
 - Additional analysis conducted for 2013/14 & 2014/15.
 - 0356-0356A TBE2011 NTS Exit (Flat) Capacity price comparison using TBE* 2011 Forecast Supply Data.
 - TBE Entry data used to give the best estimate of prices that can be generated by 1st May 2012.
- Further analysis has been conducted to show geographical NTS Exit (Flat) Capacity price sensitivity to St. Fergus flow changes using 2010 Ten Year Statement forecast supplies.

^{*}TBE: Transporting Britain's Energy

nationalgrid

THE POWER OF ACTION

2012/13 Exit Capacity Obligated Level, Exit Capacity Allocations* (capacity booking window in brackets) & Forecast Demand



*2012/13 numbers are pre-allocation, and may be subject to amendment as per the final OCS & DC allocation process and Ofgem veto on exit capacity substitution, and use the best information available at the time.



Sensitivity to St. Fergus forecast supplies

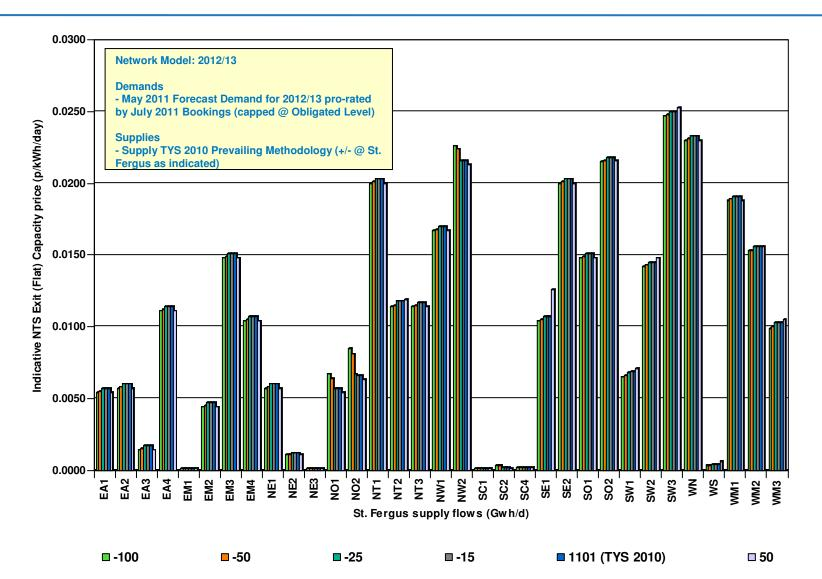
- The next two slides show the estimated effect on NTS Exit (Flat) Capacity prices for 2012/13 of varying forecasted supply flows at St. Fergus.
 - Forecast Demands are as of May 2011.
 - The NTS Exit (Flat) Capacity booking are <u>pre</u>-final allocation (as per the Offtake Capacity Statement process) and, therefore, may be subject to change.
 - The potential for Exit Capacity Substitution and Ofgem's veto/non-veto on Exit Capacity Substitution has not been factored in the calculation of these estimated prices.
 - The forecast supply data used is from National Grid's 2010 Ten Year Statement.

2012/13 Mod 0356 Indicative NTS Exit (Flat) Capacity price per DN Exit Zone & sensitivity to St. Fergus flow changes

nationalgrid

THE POWER OF ACTION

(Exit zone prices are only produced for presentation purposes to give an indication of the geographic impact)

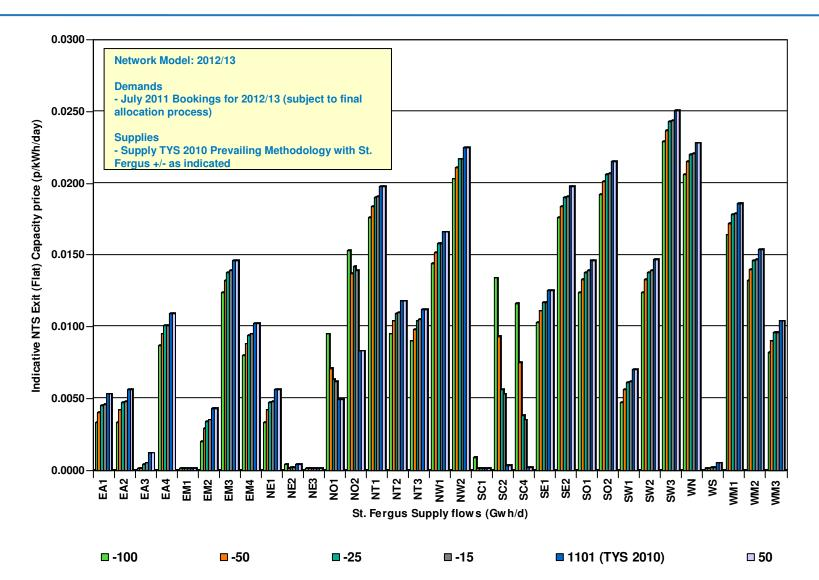


2012/13 Mod 0356A Indicative NTS Exit (Flat) Capacity price per DN Exit Zone & sensitivity to St. Fergus flow changes

national**grid**

THE POWER OF ACTION

(Exit zone prices are only produced for presentation purposes to give an indication of the geographic impact)



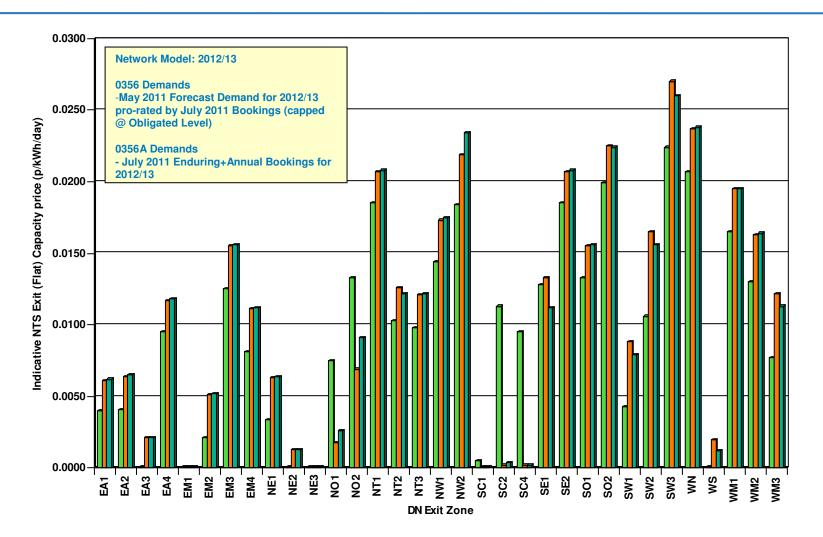
Estimated NTS Exit (Flat) Capacity prices for 2012/13, 2013/14 & 2014/15



- The next three slides show estimated NTS Exit (Flat) Capacity prices 2012/13, 2013/14 & 2014/15
 - Prices have been calculated using the best information available at the time (September 2011)
 - Forecast Demands are as of May 2011.
 - The NTS Exit (Flat) Capacity booking are <u>pre</u>-final allocation (as per the Offtake Capacity Statement process) and, therefore, may be subject to change.
 - The potential for Exit Capacity Substitution and Ofgem's veto/nonveto on Exit Capacity Substitution has not been factored in the calculation of these estimated prices.
 - The forecast supply data used is based on that published in National Grid's TBE (Transporting Britain's Energy) 2011 document.
 - TBE used to give the best estimate of price that can be generated by 1st May 2012.

Estimates of 2012/13 Mod 0356/0356A NTS Exit (Flat) Capacity price per DN Exit Zone

(Exit zone prices are only produced for presentation purposes to give an indication of the geographic impact)



■ 2012/13: Prevailing Indicative

2012/13: 0356 - TBE2011

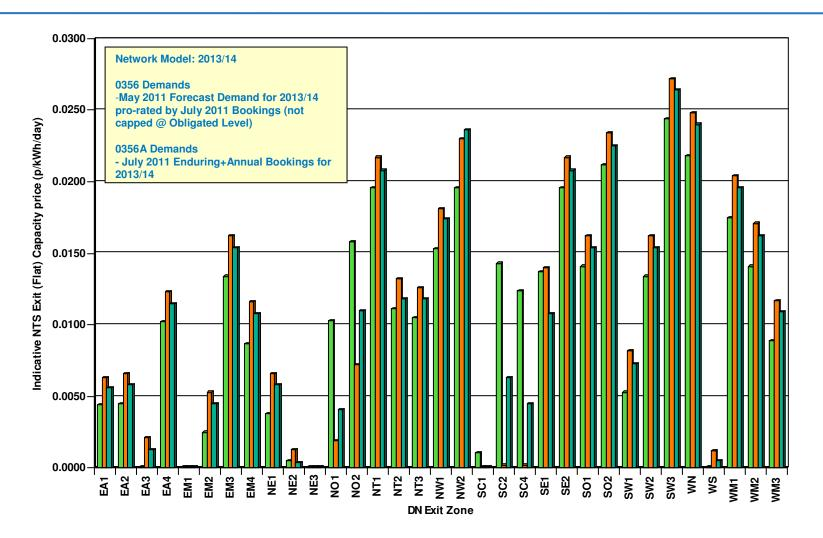
2012/13: 0356A - TBE2011

nationalgrid

THE POWER OF ACTION

Estimates of 2013/14 Mod 0356/0356A NTS Exit (Flat) Capacity price per DN Exit Zone

(Exit zone prices are only produced for presentation purposes to give an indication of the geographic impact)



■ 2013/14: Prevailing Indicative

2013/14: 0356 - TBE2011

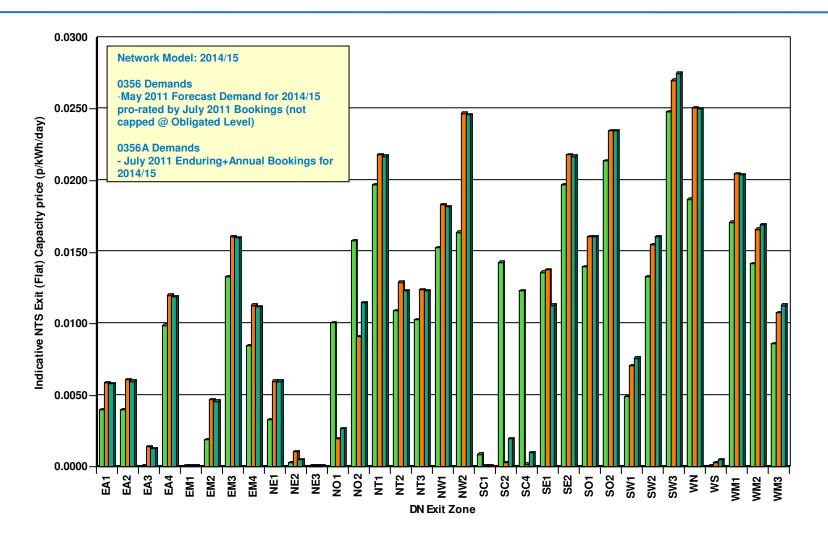
2013/14: 0356A - TBE2011

nationalgrid

THE POWER OF ACTION

Estimates of 2014/15 Mod 0356/0356A NTS Exit (Flat) Capacity price per DN Exit Zone

(Exit zone prices are only produced for presentation purposes to give an indication of the geographic impact)



■ 2014/15: Prevailing Indicative

2014/15: 0356 - TBE2011

2014/15: 0356A - TBE2011

nationalgrid

THE POWER OF ACTION