**Gas Transmission** 

## NTSCMF

**Capacity and Revenue Monitoring - Monthly update** 

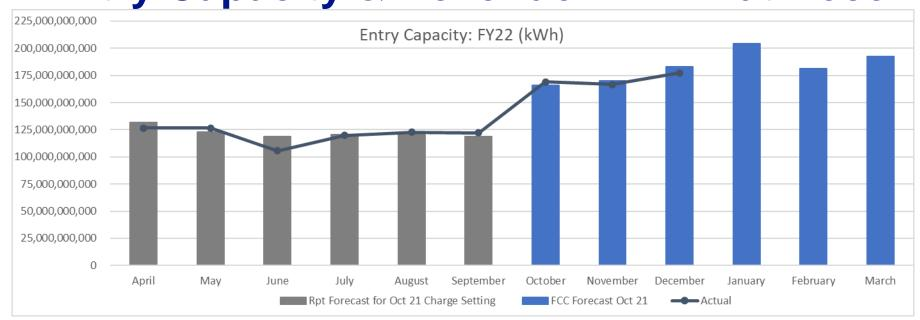
**01 February 2022** 

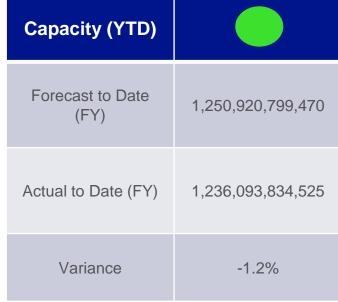
(updated for revenue information)

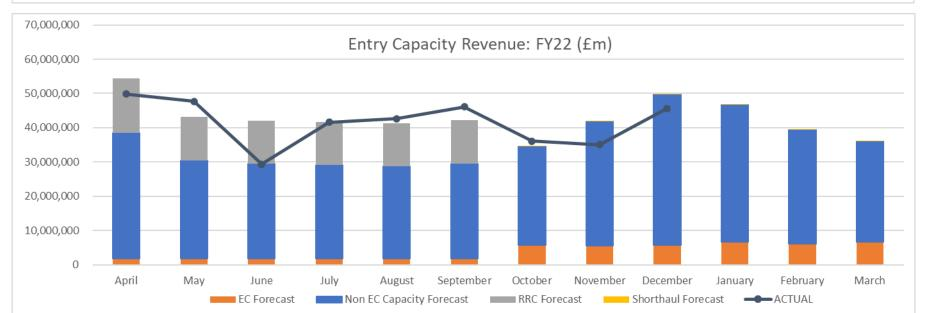
nationalgrid



## Entry Capacity & Revenue FY22 – at December 2021

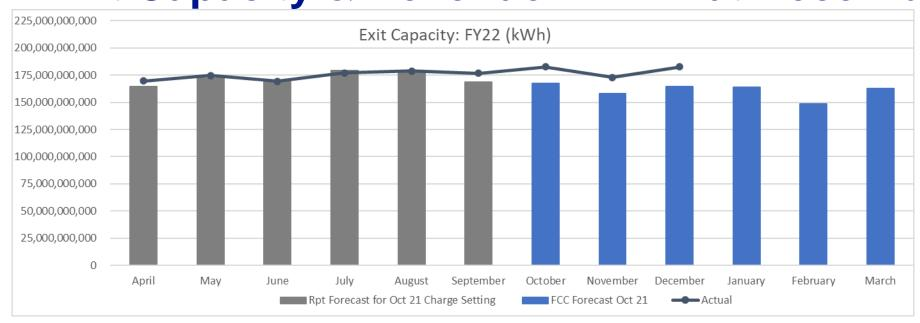


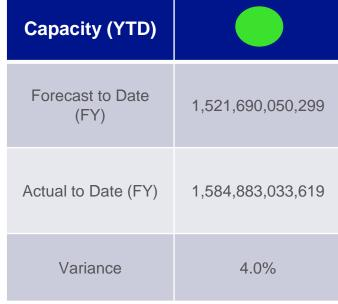


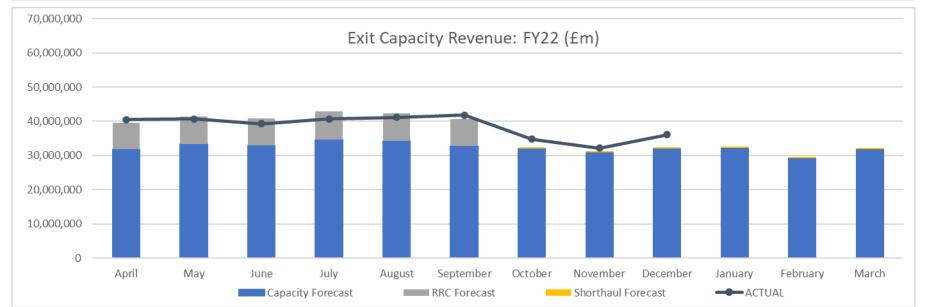


Revenue (YTD)	
Forecast to Date (FY)	£391.0m
Actual to Date (FY)	£374.1m
Variance	-£16.9m -4.3%

## Exit Capacity & Revenue FY22 – at December 2021

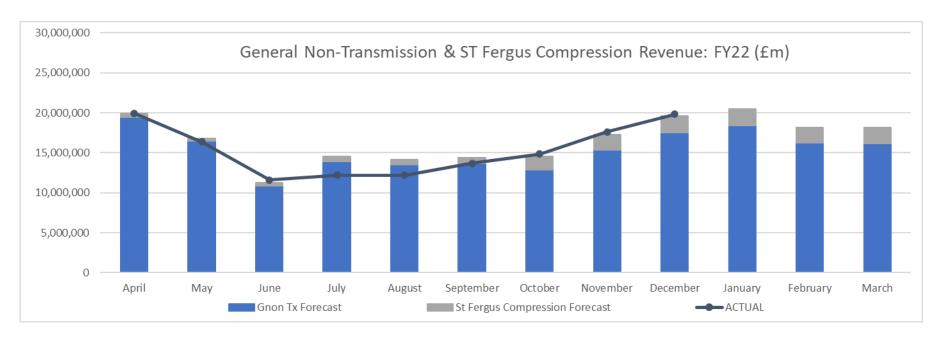






Revenue (YTD)	
Forecast to Date (FY)	£343.6m
Actual to Date (FY)	£347.2m
Variance	£3.6m 1.1%

# **General Non-Transmission & St Fergus Compression Revenue FY22 – at December 2021**



Revenue (YTD)	
Forecast to Date (FY)	£142.5m
Actual to Date (FY)	£138.3m
Variance	-£4.2m -2.9%

### **Contact**

#### **General Questions**

General Regulatory Change Queries <a href="mailto:box.gsoconsulations@nationalgrid.com">box.gsoconsulations@nationalgrid.com</a>

General Charging Queries box.NTSGasCharges@nationalgrid.com

General Capacity Queries box.capacityauctions@nationalgrid.com

**National Grid**