

Reverse Compression UNC Mod


Briefing

3rd May April 22

John Baldwin Managing Director CNG Services Ltd

john.baldwin@cngservices.co.uk www.cngservices.co.uk 07831 241217

CNG Services Ltd



Over the next 20 years, CSL's projects will contribute towards a CO₂ emissions saving of.....

Celebrating over 16 years of innovation in gas

tonnes

- CNG Services Limited (CSL) provides consultancy, design and build services to the biomethane industry, all focused on reducing Greenhouse Gas (GHG) emissions
- In the past 10 years our efforts have produced a material impact with an estimated 20 year project life reduction in CO₂ emissions of 17,500,000 tonnes through:
 - Biomethane injection into the gas grid
 - Running trucks on Bio-CNG
 - Acting as developer and design and build contractor for the Highlands CNG Project
- Part owner of CNG Fuels Ltd, a company set up to build a national network of Bio-CNG stations on the high pressure grid
 - National network of CNG Stations
 - 84% saving in GHG compared to diesel
- Part owner of Barrow Shipping Ltd, GB's leading shipper of biomethane and a company that only buys and sells biomethane, no fossil gas
- CSL is an ISO 9001, 14001 and 45001 approved company and has also achieved Achilles certification. CSL is GIRS accredited for design and project management and has been certified as a competent design organisation for high pressure UK onshore natural gas works by DNVGL
- Working on a number of H₂ and CCUS innovation projects





a Industry Registration Scheme	DNV·G
the start of the start of the starts	
	COMPETENT DESIGN AUTHORITY
The in to endly had	
OHis Services Linked	ORGANISATIONAL STRUCTURAL AUDIT
he has an addition in calibric register the shore round strengt	TICICO
The established and the dentities and take the following wars achilities	CERTIFIED BL
a Deip-	
Project Kanagement	"This is its united plant CMD Revenues Landbed has undergoes a Competent Desper Authority Departmentational Desatureal Analis on 17 th July 2018 and successfully demonstrational it has
	explosible prevenues and preventions in place to undertake UK analyses natural par design social in the following disciplines:
	a. Restanced Engineering
scope of approval inclusion the exemptions of the Extracting systems and processors	h. Ouldbuckwithgewareg
an Research and Twenty, Downersk, Cantoni and Charger Canton), Canton at Mark, Hoalty,	C. Buchcel Engineering
partill strenged, Reservind, Houge an Topperd.	4. Industantiation Representing
	Debug Engineering Departmenting
Approximity and Inc.	C Internet Constants
HOURING WORK / SGL (CHIESEN	
dictaneitina Aasarara	L Rever Paters Deparently
ab colliato stellostici ach sols nat la GIS-arrolfot.	3
	The California is unit and \$7.67.87.8924
	Incord for DRY 12, Indedwargh, UK to 04-12-2012
mathiaday COVIDENT	SAL- NO
of here systems ?	DESIGN
of Spin CONUCCI	C
stad	- Sec-
	Robert Carmered Min, Min, Min (Mes), Ming, Min
Dian in the second	Comprehent Design Authority Const Addet Contracted Street
La court () Sector Real Providence	
a statisty of tracks to the lines	THE R. Residenties, Sectorsing 5, FORE 10, 1107 Barris, Review 76, 147 K777 BL Sectorsing Law

The Capacity Problem

Project Introduction

The GB tiers are separated as follows:

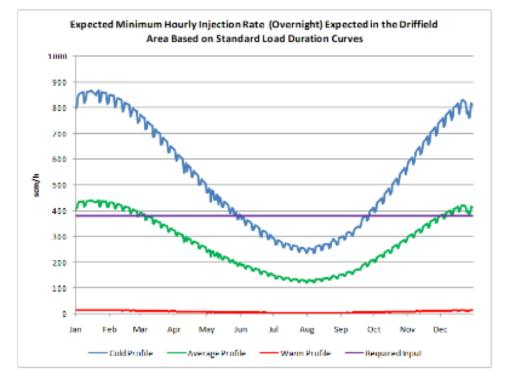
- Low Pressure (LP) 75 mbar or less
- Medium Pressure (MP) 2 bar or less to 75 mbar
- Intermediate Pressure (IP) 7 bar or less to 2 bar
- Local Transmission System (LTS) 70 bar or less to 10 bar
- National Transmission (NTS) Approx. 70 to 85 bar

Businesses operating AD sites want to be producing biomethane all year and if injecting into the MP/IP network they can have capacity issues during summer periods of low seasonal demand. Lack of capacity causes approximately 30 - 50% of new potential biomethane projects to be prevented from going ahead. In addition, a number of existing projects have to flare gas in summer due to capacity constraints and this could get worse in 2022 due to gas loads switching off or changing to oil

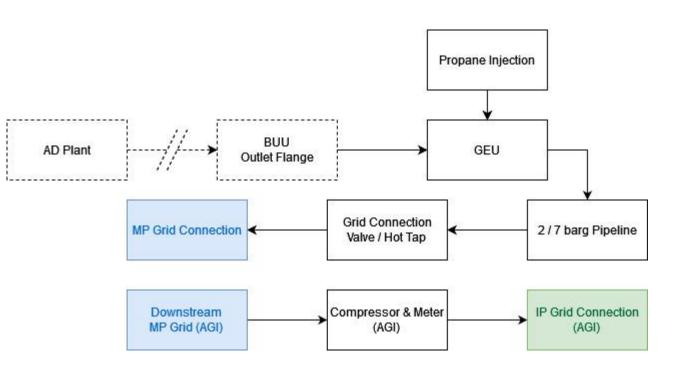
The solution is to install "Reverse Compression" project to extract gas out of the MP/IP and inject into higher pressure tiers. This briefing is to accompany a proposed UNC Mod proposed by Barrow Shipping

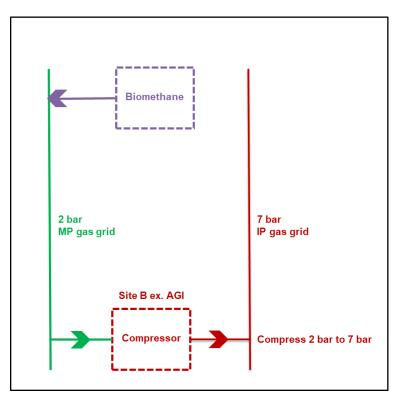


- A presentation on Reverse Flow options was presented at the ENA Entry Customer Forum on 7th September
- WWU & Cadent are currently carrying out an NIC innovation project with compression at a site near Doncaster
- Based on that project, the GDNs have produced a specification for GDN owned and operated compressors



The Reverse Compression Option





Basic Operational Process

- 1. Biomethane is injected into an MP or IP grid
- 2. At an appropriate location (could be an Above Ground Installation), gas is compressed from the 2/7 barg grid into a higher pressure grid to create appropriate capacity for biomethane injection into the lower tier grid. The above schematic shows MP into IP
- 3. To be clear, this compression occurs between two GDN owned and operated gas grids
- 4. Gas flow can be metered to provide useful information for the GDN

Note.

Reverse compression works by connecting a low pressure grid to a high pressure grid.

Summary of the Proposed UNC Mod

- This briefing is to support a UNC Mod to facilitate biomethane producer owned compressors with a numb er of changes:
 - No LDX exit Charges
 - No LDZ Entry Charges/Rebate
 - No impact on CV or odorisation
- Slides in the Appendix attached by way of background
 - a) GasUnie Within Grid Compressor 6 bar pipeline to 40 bar
 - b) GRTgaz Safe reverse flow compression projects in France
 - c) LTS/NTS Direct Compression 19/38/42/70 bar LTS
 - d) LTS Private 6.9 bar pipeline to LTS (19 42 bar)/NTS



Reverse Compression Operating Principles

- The operating principle underpinning within-grid-compression is that during the summer the gas network will be able to reduce the regulator set points at the AGIs that feed the localised network a biomethane site is connected to
- This will give a compressor a pressure band to operate in and ensure that the compressor is not moving gas from low pressure to high pressure networks for the regulators on an AGI to then flow the gas back from high to low pressure
- For example, the IP distribution networks in GB operate at a nominal pressure of 7 barg and as such, the maximum operating pressure that the AGI regulators will be set at is 6.9 barg. If this is reduced to 6.5 barg during times of low network capacity (i.e. summer) it will give the compressor a band to operate in from 6.5 bar to 6.9 barg
- The pressure cannot rise above 6.9 barg as the compressor will be switched on to move gas out of the network
- If the pressure falls and approaches 6.5 barg then compressor will turn off
- If the network pressure falls even further below 6.5 barg then the AGI regulators will start to open and move gas from the high pressure network to low pressure
- Maintaining 6.5 barg for summer demand will generally be acceptable in terms of gas security of supply due to absence of 1 in 20 peak day demand



Reverse Compression Ownership Options – the UNC Mod is to allow Option 2

Option 1 – GDN Owned	Option 2 – Biomethane Producer Owned
Compressor is owned operated and maintained by the GDN and forms part of the network	Compressor is owned, operated and maintained by the biomethane producer and does not form part of the network
Comprises an Exit to the lower pressure grid (2 bar or 7 bar) and an Entry into the high pressure grid (7 bar or 19/40/70 bar LTS)	Comprises an Exit to the lower pressure grid (2 bar or 7 bar) and an Entry into the high pressure grid (7 bar or 19/40/70 bar LTS)
Exit meter for management information	Exit meter for management information
No charges as gas does not leave network	At present the gas shipper would pay an Exit Charge to leave the MP/IP and receive Entry Rebate to enter IP/LTS (the UNC mod aims to exempt from these charges/payments)
Funding may be from the biomethane producer in the form of up front CAPEX or a tariff	Funding from the biomethane producer
Ongoing charge for maintenance and compression levied by the GDN	Ongoing charge for maintenance and compression paid for by the biomethane producer
Compressor design approved by the GDN – common specification across all GDNs	Compressor design set by the Biomethane Producer but the GDN can set out specific requirements eg Process Safety and Oil related – common requirements from all GDNs
Self-lay may be an option	Responsibility for design, build and maintenance with the biomethane producer
Land and planning likely to be arranged by the biomethane producer	Land and planning to be arranged by the biomethane producer
Pressure in lower pressure grid reduced in summer months to facilitate compressor operation and ensure there is no circular flow	Pressure in lower pressure grid reduced in summer months to facilitate compressor operation and ensure there is no circular flow

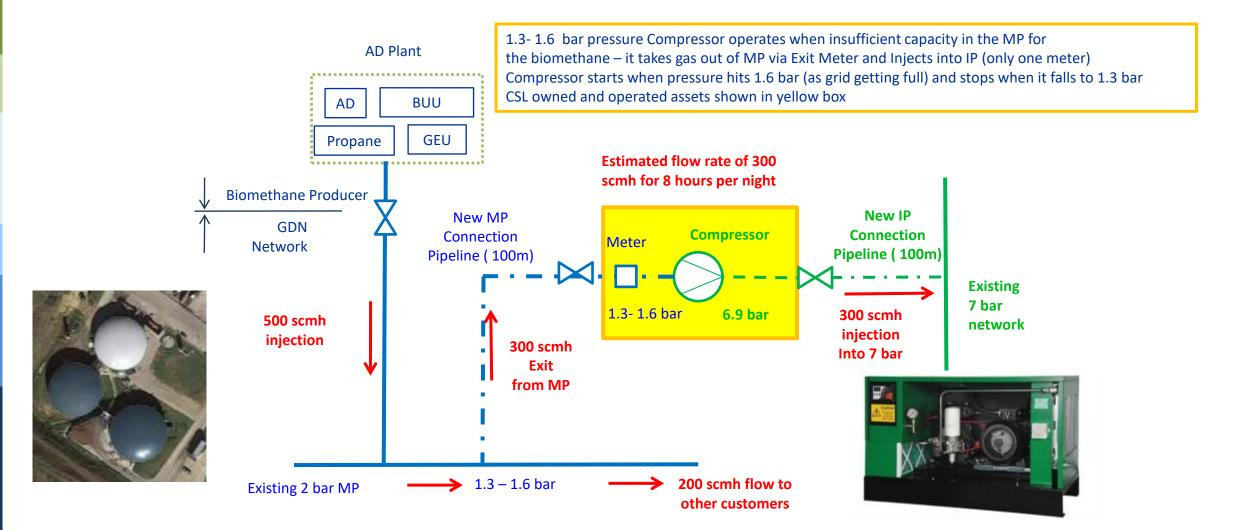
Reverse Compression Fundamental Principles

These are based on CNG Services work in this area and research in EU

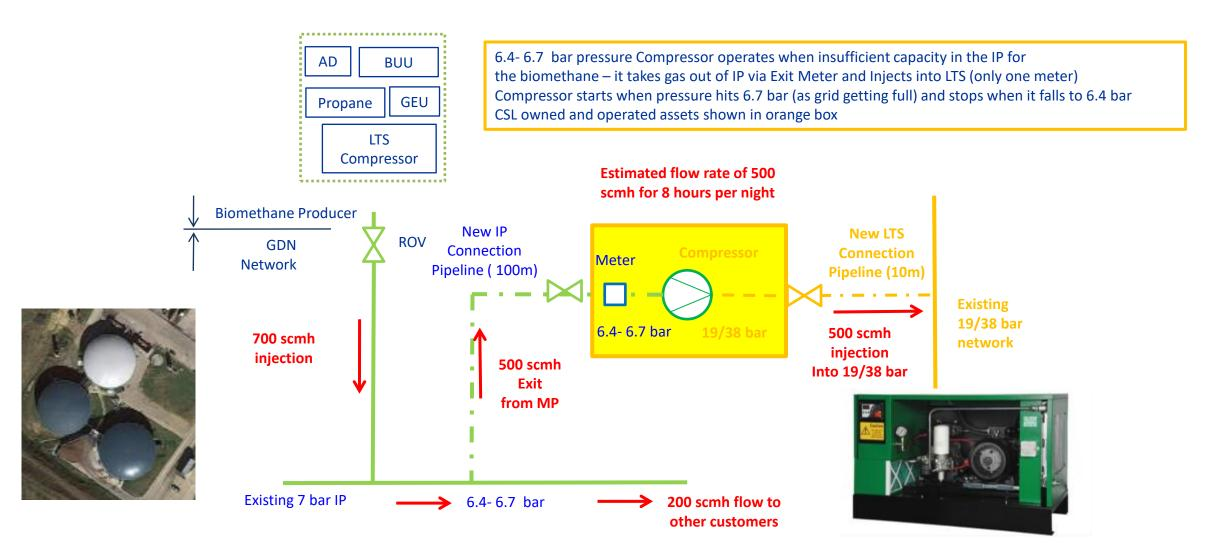
- 1. For LTS and NTS >40 bar pressure, gas reciprocating compressors should normally be used
- 2. For LTS <40 bar pressure, screw compressors can also be used
- 3. Oil free compressors should be used or ones with a system to capture any oil that passes through the compressor (as used on membrane upgrading plants which ensure no oil passes to the membranes)

- 4. There should be no risk to security of supply by design key is to reduce grid pressure in summer and have simple Operating Philosophy with no scenario possible to impact security of supply to existing customers
- 5. Usually only one compressor will be required due to low running hours
- 6. To reduce cost and increase reliability, ideally use standard compressors from CNG/Biomethane/Biogas upgrading
 - Already comply with ATEX, PED and are CE marked
 - Minimal changes (if any)
- 7. Similar examples as the 6 bar to 19/38/42 bar remote compressors installed by CNG Services at Euston, Methwold, Bay Farm, Bonby
- 8. 2 bar to 7 bar is very simple, should be <9 months project
- 9. Aim to keep it simple, keep costs down to ensure more biomethane projects are economic
- 10. Operating philosophy is very simple for IP to LTS, switch on at 6.7 bar in the IP, switch off at 6.4 bar
- 11. No need for gas recycle, but have Variable Speed Drive to go down to 50% flow
- 12. Chiller may be required
- 13. Gas meter (on the Low Pressure Exit) from the grid or Inlet to the Compressor) provides useful management information (alongside electricity meter)
- 14. Aim not to install projects which will never operate small is best, can add 2nd compressor later if needed

Example 1 - MP to IP Reverse Compression plant



Example 2 - IP to LTS Reverse Compression plant



Background Briefing a)

GasUnie Reverse Compression 6 bar pipeline to 40 bar



Site Visit 4rd June 2019



INTRODUCTION

The following sheets are about the pilot plant of Gasunie for green gas boosters.

This pilot plant has been the starting point for the ongoing European tender for these boosters.

The tender consists of 3 models.

- model A 1000m3/h
- model B 2000m3/h
- model C 3000m3/h

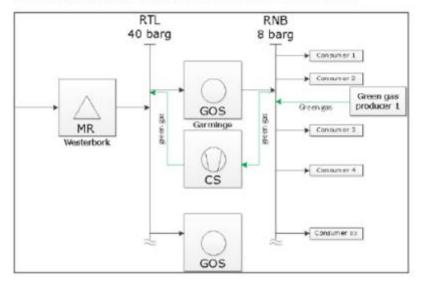
The presented booster can be used as indication for model A 1000 m3/h.

Table 1.Operating conditions and other parameters in relation tot the design of the systems.

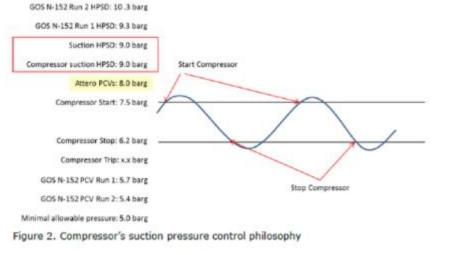
Parameter	unit	RNB	RTL
Pmin	barg	5,4	30
Pmax	barg	8	40*
P _{max} DP	barg	10	40
MOP	barg	8	40
MIP	barg	13	46
MOP MIP T _{min}	°C	5	5
Tmax	°C	20	35

Normally the natural gas flows from the Gasunie's Regional Transmission Pipeline (in Dutch: RTL, 40 barg) into a local distribution company (in Dutch: RNB, 8 barg) via the Gasunie's gas delivery station (in Dutch: GOS).

At the green gas feeding station CS Garminge, which is placed parallel to the GOS Garminge, green gas (bio-methane) will be fed from the local distribution network; Enexis, into the RTL with the help of compression. Attero, as the producer of green gas, feeds the green gas into the Enexis network. In Figure 1 is shown what the relation is between the parties.




Compressor Suction pressure control Philosophy









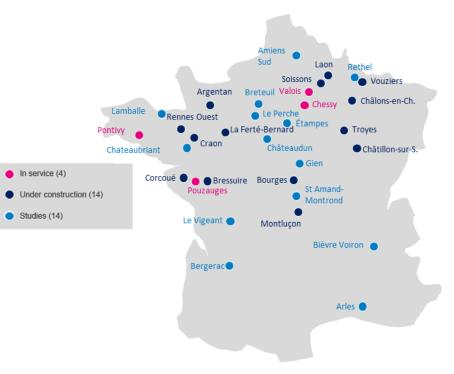
Background Briefing b) GRTgaz France



Reverse Flow – 32 Projects on French Network

Using SAFE Compressors

	Site 1	Site 2	Site 3	Site 4	Site 5	Site 6	Site 7	Site 8
Suction pressure (barG)	3,9	4	7,5	4	8	7	8	4
Discharge pressure (barG)	55	67,7	60	67,7	67,7	67,7	67,7	67,7
Capacity (Nm3/h)	540	1,450 x2	820	1,000	1,500	1,000	3,000	1,500
Suction Temp. (°C)	15	15	15	15	15	15	15	15
EM power (kW)	110	250 x2	110	200	250	200	450	315





Background Briefing c)

LTS/NTS – Direct Compression 19/38/42/70 bar LTS

The key issue for these projects is managing the start up of the compressor and Biogas Upgrading Unit to ensure that the Grid Entry Unit doers not trip due to propane issues (too high or too low CV for a minute which trips the plant)

Following is a typical project

Note – load factor for each reciprocating compressor is typically 50% which is high. For screw, normally only one and so 100%

Barnes Farm Biomethane Project

Client	Air Liquide
Gas Network Operator	Cadent Gas
Location	Barnes Farm, Rowton, Telford, Shropshire
Type of Project	Biomethane
Local or Remote Compressor	Local
Entry/Exit	Entry

Project Scope:

- Design and construction of a 70 bar steel biomethane injection LTS pipeline under Cadent Self Lay process
- Design and construction of the customer facilities including twin reciprocating compressors & customer HP steel outlet, GEU, ROV and RTU
- Special crossing required under field drain
- G17 & GL5 Mechanical. Civil, CP Detailed Design with Appraisal and Approval

Pipeline Length, Material and Diameter	600m 100NB/50NB steel LTS adopted pipeline, 40m 50NB steel HP compressor outlet
Maximum Operating Pressure (MOP)	70 barg
Maximum Flowrate/LTS Diameter	950 scmh/600NB
Compressor Type	SAFE reciprocating compressors
Completion Date	December 2019







Background Briefing d)

LTS – Private 6.9 bar pipeline to LTS (19 – 42 bar)/NTS

Cadent projects (Cadent allow self-lay of LTS connection which is critical for these projects)

The propane is added at 6.9 bar and so there are no issues with compressor/BUU/GEU issues that happen at sites with Direct Compression

Following shows typical LTS and NTS projects



Methwold Biomethane Project

Client	Warren Energy (Future Biogas Operator)
Gas Network Operator	Cadent Gas
Location	Methwold, Thetford, Norfolk
Type of Project	Biomethane
Local or Remote Compressor	Remote
Entry/Exit	Entry

Project Scope:

- Design and construction of an IP gas pipeline between the AD Plant and remote compressor, including HV supply and fibre optic communications, owned and operated by Warren Energy
- Design and construction of a customer compressor compound incl twin reciprocating compressors and HP steel outlet pipework
- Design and construction under Self Lay process of Cadent MEC facilities including Remote Operated Valve, HP inlet and outlet pipework, RTU, compound & final connection to Cadent LTS
- GL5 & G17 Mechanical Detailed Design with Appraisal and Approval.

Pipeline Length, Material and Diameter	3.5km 90mm PE IP pipeline to remote compressor, 20m 100/50NB steel LTS rated compressor outlet/ROV Inlet & outlet connections
Maximum Operating Pressure (MOP)	42 barg
Maximum Flowrate/LTS Diameter	600 scmh/200NB
Compressor Type	SAFE reciprocating compressors
Completion Date	November 2015





Somerset Farm Biomethane to NTS Project

Client	BioCow
Gas Network Operator	National Grid Gas
Location	Somerset Farm, Cants Drove, Murrow, Wisbech, Cambridgeshire, PE13 4HN
Type of Project	Biomethane
Local or Remote Anaerobic Digester	Remote
Entry/Exit	Entry

Project Scope:

- Design and construction of a 75 bar 100NB steel 1Km private gas pipeline & fibre optic communications from the AD plant boundary to a new NGG NTS MEC at an existing block valve, CSL Duty Holder operator under full Safety Case
- Design and construction of HP customer compressor outlets from twin reciprocating compressors to HP meter and 150NB HP Soluforce RTP meter outlet pipework to boundary ROV compound
- GL5 Mechanical. Civil, CP Detailed Design with Appraisal and Approval.
- This was the first NTS Biomethane Injection project

Pipeline Length, Material and Diameter	1Km 80NB steel private pipeline, 140m 150NB Soluforce RTP, 80m 80NB & 50NB Steel HP compressor outlet connecting pipework
Maximum Operating Pressure (MOP)	75 barg
Maximum Flowrate/NTS Diameter	4000 scmh/100NB
Compressor Type	SAFE reciprocating compressors
Completion Date	August 2020





