Gas Transmission

NTSCMF

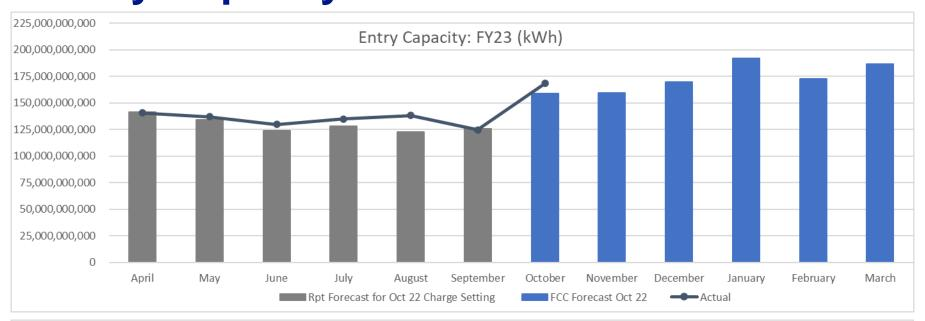
Capacity and Revenue Monitoring – Monthly Update

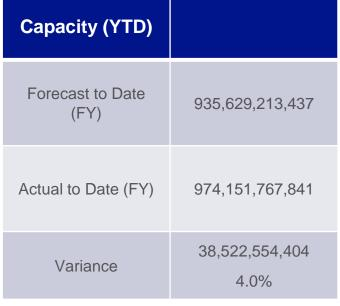
06 December 2022

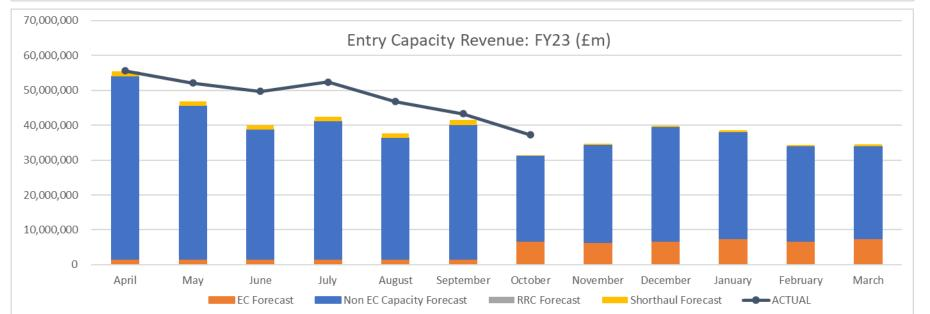
national**grid**



Entry Capacity & Revenue FY23 – at October 2022

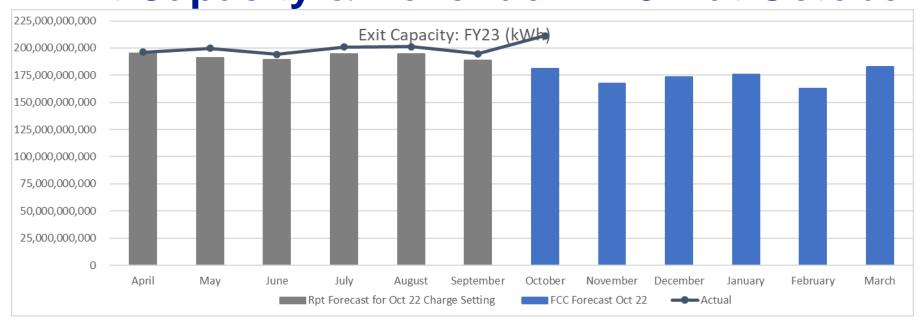


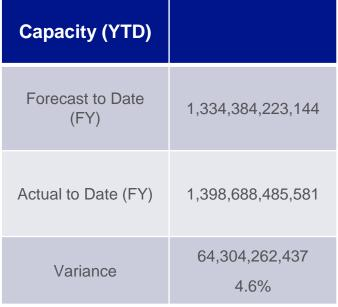


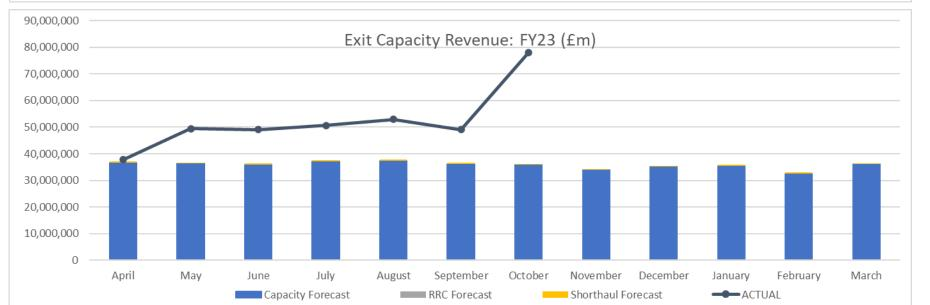


Revenue (YTD)	
Forecast to Date (FY)	£295.4m
Actual to Date (FY)	£337.1m
Variance	£41.7m

Exit Capacity & Revenue FY23 – at October 2022

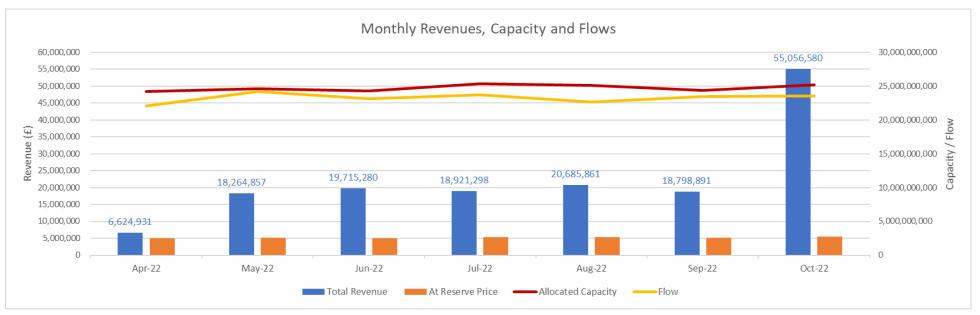


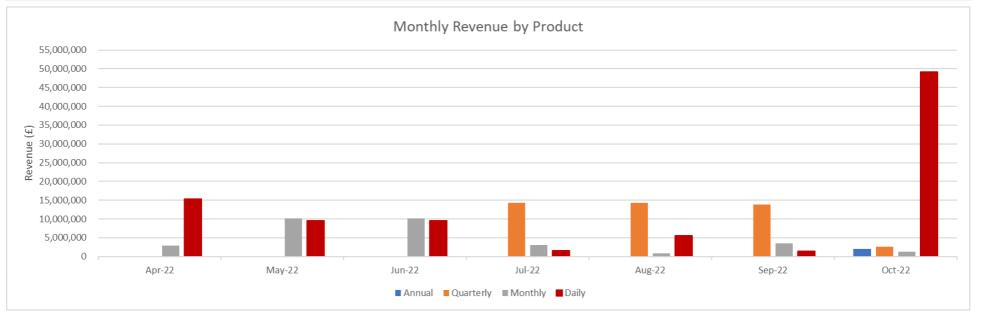




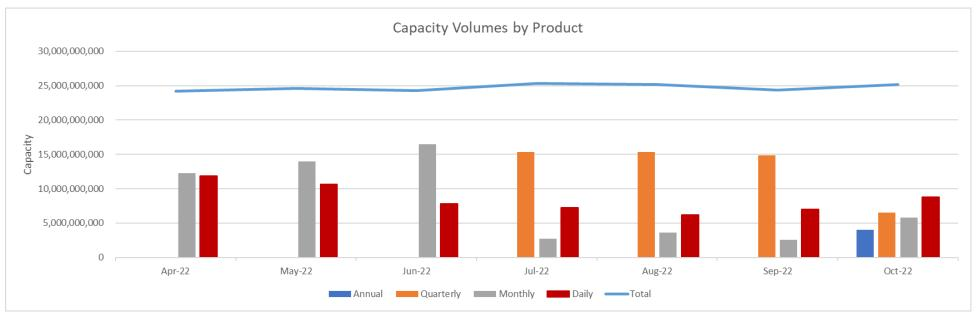
Revenue (YTD)	
Forecast to Date (FY)	£258.2m
Actual to Date (FY)	£367.1m
Variance	£108.9m

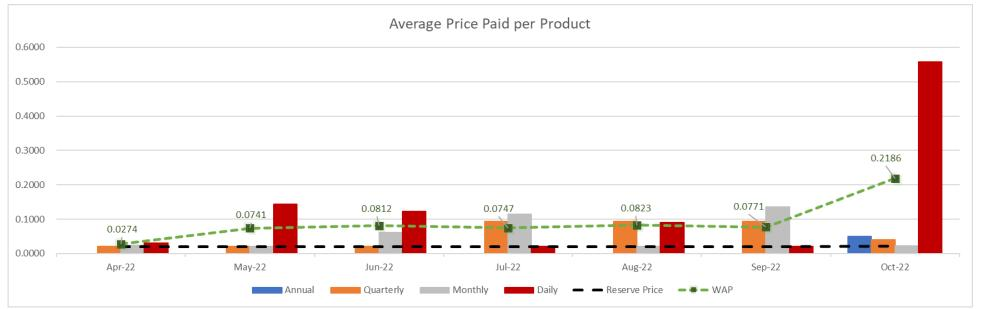
Bacton (exit) IP Capacity & Revenue - October 2022



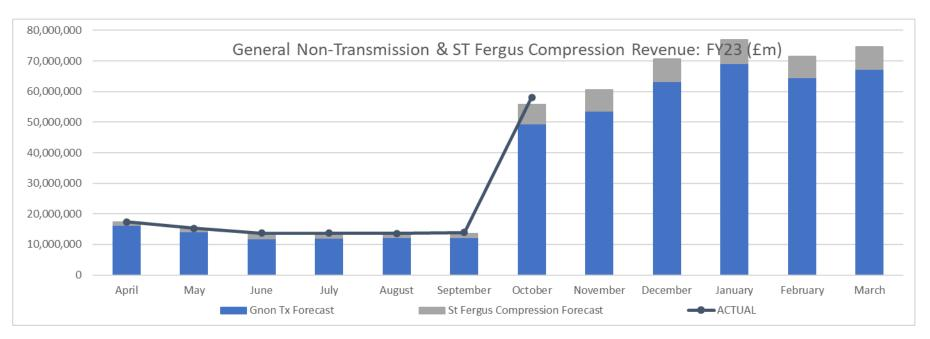


Bacton (exit) IP Capacity & Revenue - October 2022





General Non-Transmission & St Fergus Compression Revenue FY23 – at October 2022



Revenue (YTD)	
Forecast to Date (FY)	£142.2m
Actual to Date (FY)	£145.8m
Variance	£3.6m

Note: This chart reflects the accuracy of charge setting (collection of revenues against target revenue at the time of charge setting) and does not reflect any additional costs / savings that may have been incurred within the Gas Year, e.g. Shrinkage Procurement Costs.

Gas Transmission

Contacts



nationalgrid

Contacts

Colin Williams
Charging & Revenue Manager

Dave Bayliss Revenue Lead Kieran McGoldrick Senior Charging Officer

Colin.williams@nationalgrid.com

Dave.bayliss@nationalgrid.com

Kieran.mcgoldrick@nationalgrid.com

General Questions

General Regulatory Change Queries box.gsoconsulations@nationalgrid.com

General Charging Queries box.NTSGasCharges@nationalgrid.com

General Capacity Queries box.capacityauctions@nationalgrid.com

National Grid

nationalgrid