Project Nexus

Project Nexus Steering Group

13 July 2015 Update Call



Contents

- 1. Requirements from 1 July 15 PNSG
- 2. Example PNSG Reporting Framework

Appendices

This document has been prepared only for Ofgem and solely for the purpose and on the terms agreed with Ofgem in our statement of work and under the framework agreement dated **11th August 2011**. We accept no liability (including for negligence) to anyone else in connection with our work or this document.

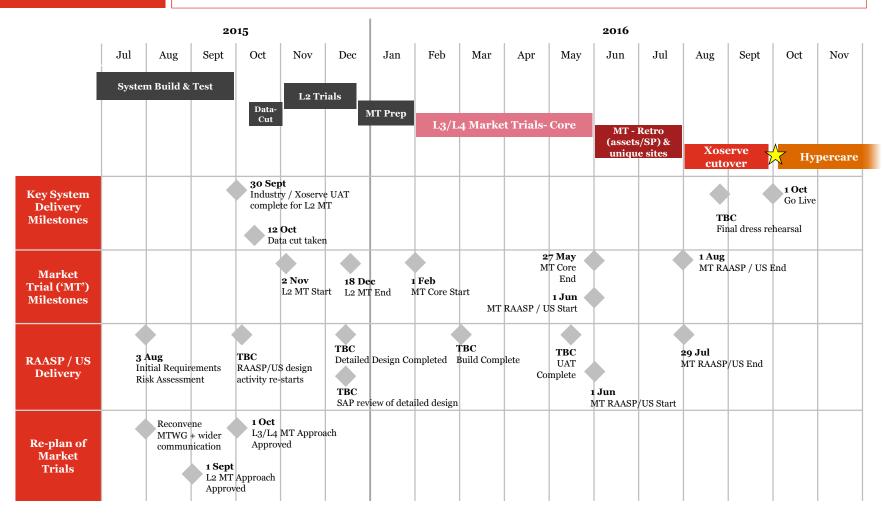
© 2015 PricewaterhouseCoopers LLP. All rights reserved. In this document, "PwC" refers to the UK member firm, and may sometimes refer to the PwC network. Each member firm is a separate legal entity. Please see www.pwc.com/structure for further details.

Update on the requirements from 1 July 15 PNSG

1.1 Requirement: Key Industry Milestones and Checkpoints

Requirement

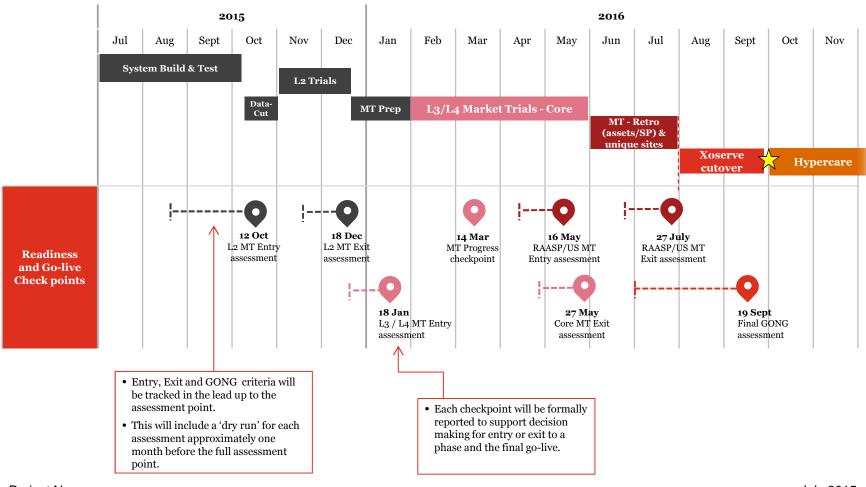
PwC to identify and add to the 1-page plan suitable checkpoints relating to key steps in the plan



Project Nexus PwC

1.1 Requirement: Key Industry Milestones and Checkpoints

The key **readiness check points** assess the readiness for entry and exit of key milestones in the plan. They will provide a component of the metrics supporting 'BAU' milestone progress reporting to the Steering Group.



Project Nexus PwC

1.2 Requirement: RAASP / US requirements risk assessment

Requirement

PwC, Xoserve and partners to co-ordinate in conducting a desktop risk assessment checkpoint of the high level requirements in the Business Requirements Documents ('BRDs') for RAASP and US.

Update

- PwC, Xoserve and Baringa have agreed the approach to delivering this work to the **3rd August 2015**.
- The review focuses on establishing the quality of the current high-level design and the linkage to business requirements.
- We will consider whether the forward delivery plan is likely to be sufficient to complete the detailed design to time.
- PwC SME (Sandi Bains) inputting on key risk areas and issues for review.
- Further PwC oversight via weekly workshops, with the option to 'deep dive' further if needed;
- SAP cannot mobilise and deliver input in the time available attendance requested at weekly workshops. The main SAP input is to be focused on detailed design review.

1.3 Requirement: Market trials 'plan for a plan'

Requirement

PwC, Xoserve and partners to establish a detailed 'plan for a plan' for Market Trials.

Update

- See Xoserve update slides.
- PwC and Xoserve have proposed a plan for developing the Market Trials approach and how this process should be governed.
- We propose that the L2 (file format) market trials approach is separated from the L3 / L4 file format approach and delivered first.
- We propose that a focused Market Trials Working Group develops the approach, with wider communication / feedback to all market participants.
- To ensure that adequate time remains for preparation, the key target milestones are:

1st September 2015 – L2 market trials approach approved; and

1st October 2015 – L3 / L4 market trials approach approved.

Example PNSG Reporting Framework

2.1 Overall Status [Date]

Overall RAG

[One or two sentences to provide rationale for current RAG rating]






Key Milestones	RAG	Key metrics	Commentary
30 Sep - Industry / Xoserve UAT complete for L2 MT		 Xoserve UAT: X% passed against X% planned X P1 and Y P2 open defects Industry UAT completion: X of Y organisations completed UAT 	 [Rational to underpin rating and if off track, the impact / what is being done differently to bring it back on track]
2 Nov - L2 Start date	•	L2 MT Entry Criteria: • X of Y organisations on track to meet criteria	 [Rational to underpin rating and if off track, the impact / what is being done differently to bring it back on track]
12 Oct - Data cut	1	Data cut X% complete and issued to industry	• [Rational to underpin rating and if off track, the impact / what is being done differently to bring it back on track]
TBC - RAASP / US Detailed Design Complete	*	 X% detailed design elements complete Completion of SAP review 	• [Rational to underpin rating and if off track, the impact / what is being done differently to bring it back on track]

Key achievements in prior period	 Lorem ipsum dolor sit amet, consectetur adipiscing elit, Sed do eiusmod tempor incididunt ut labore et dolore Magna aliqua. Ut enim ad Sed do eiusmod tempor incididunt ut labore et dolore Magna aliqua. Ut enim ad
Key activities in next period	 Lorem ipsum dolor sit amet, consectetur adipiscing elit, Sed do eiusmod tempor incididunt ut labore et dolore Magna aliqua. Ut enim ad Sed do eiusmod tempor incididunt ut labore et dolore
Decisions	 Lorem ipsum dolor sit amet, consectetur adipiscing elit, Sed do eiusmod tempor incididunt ut labore et dolore Magna aliqua. Ut enim ad

- To provide current status of key milestones that underpin the overall RAG within the Level 1 plan.
- Key progress metrics will be defined and agreed for each milestone

Provides a concise overview of key activities and decisions that need to be RATIFIED / APPROVED or are for INFORMATION

2.2 Industry Plan on a Page – Milestone Status at a Glance



Project Nexus PwC

2.3 Top Risks

ID	Description	Date Raised	Issue Score	Milestone impacted	Resolution action	Target date	Owner	RAG	Assurance Activity
Risk #1	 A number of outstanding questions remain over the Market Trials scope and approach. Inherent uncertainty will remain around the MT timeline until underlying industry assumptions can be aligned. 	1 Jul 15	12 Likelihood - 3 Impact - 4	• L2 Start Date • L3/L4 Start date • MT End	 PwC / Xoserve to establish a plan for developing / finalising the MT approach (13 July 2015) Further development of the L2 and L3/L4 MT approach, with finalisation by 1 September (L2) and 1 October (L3 and L4). 	Reassess at 13 July PNSG	Xoserve / PwC	*	PwC coordination of market trials development
Risk #2	• TBC	TBC	TBC Likelihood – [TBC] Impact – [TBC]	• L3/L4 Start date • MT End • Go-live	• TBC	TBC	TBC	*	• TBC

Risk Score = Impact (1 to 5) multiplied by probability (1 to 5) to a maximum score of 25. Only risks with a score of **10 or above** will be reported to the Steering Group. See Appendix 2 for full definition.

Mitigating Action RAG Key:

Mitigating action complete. Risk reduced to an acceptable level

Mitigating action identified and underway

Mitigating action not yet identified and underway

2.4 Top Issues

ID	Description	Date Raised	Risk Score	Milestone impacted	Mitigation Actions	Target date	Owner	RAG	Assurance Activity
Issue #1	 The delivery of Retrospective Adjustments Assets and Supply Point / Unique Sites ('RAASP/US') is uncertain. Work is required to prove that the design, build and test is feasible in the time available. 	1 Jul 15	16 Likelihood - 4 Impact - 4	• MT RAASP/US Start • Go-live (scope)	 PwC, Baringa and SAP review of the quality of the existing, high-level RAASP / US design (03 August 2015). PwC to develop impact assessment for not including RAASP/US in 01 October 2016 delivery (DATE). 	Reassess at 03 August PNSG	PwC	*	 Initial review of high-level design (PwC / Baringa). Review of detailed design (SAP).
Issue #2	• TBC	TBC	TBC Likelihood – [TBC] Impact – [TBC]	• L3/L4 Start date • MT End • Go-live	• TBC	TBC	TBC	*	• TBC

Issue Score = Impact (1 to 5) multiplied by proximity (1 to 5) to a maximum score of 25. Only issues with a score of **10 or above** will be reported to the Steering Group. See Appendix 2 for full definition.

Resolution RAG Key:

Resolution complete. Risk reduced to an acceptable level

Resolution identified and underway

Resolution not yet identified and underway

2.5 Upcoming and critical milestone status and metrics

Key Milestones	Date	RAG	Key metrics	Source of data	Commentary	for month
Re-plan of Market Trials - Agree MTWG Reps	17 Aug 15	⇔	 MTWG structure and approach ratified by SG – [Yes / No] MTWG reps identified – X out of Y 	PwC progress reporting		inderpin rating and if off track, what is being done differently to on track]
Industry / Xoserve UAT complete for L2 MT	30 Sep 15	1	 Xoserve UAT: X% Passed vs. X% planned XP1 and YP2 open defects Industry UAT completion: X of Y organisations completed 	Xoserve UAT reporting pack PwC portal reporting		ınderpin rating and if off track, vhat is being done differently to on track]
L2 MT Start	2 Nov 15	1 .	Next Steps Complete the defin	nition of the underlying	g metrics	nderpin rating and if off track, hat is being done differently to n track]
Data cut	12 Oct 15	C		tion sources for each k		nderpin rating and if off track, hat is being done differently to n track]
RAASP / US Detailed Design Complete	TBC	\iff			bring it back	nderpin rating and if off track, hat is being done differently to on track]
L3/L4 MT Core Start	TBC	+	TBC			ınderpin rating and if off track, what is being done differently to on track]
MT RAASP/US Start	TBC	○	TBC			ınderpin rating and if off track, what is being done differently to on track]

PwC

Appendix A2

$A1. \quad RAG$ and risk/issue Score Definitions

Overall and Key Milestone RAG Definitions

- **Risk to go-live** One or more milestones are at risk of delay (**greater than 5 days**) or not achieving the required quality that will likely cause a delay to the go-live or increase the risk of quality issues during go-live. Mitigating actions have not yet been identified or no mitigating action is possible at the current time.
- Risk to individual milestone(s)— One or more milestones are at risk of delay (greater than 5 days) or not achieving the required quality but it is unlikely, at this stage, to result in a delay to go-live or increase the risk of quality issues during go-live. Mitigating actions have been identified and are underway.
- On Track Milestone(s) are on track to time and quality and no significant risks have been identified that may impact the go-live date or pose a significant risk to the industry at go-live.

Risk/Issue Score Definition

