


# Update on DM Read Rejections as at 04/01/2018

PAC 9<sup>th</sup> January 2018



Harwich

■ Not Contributing to UIG

Mumbles

**Shipperless** 

No outstanding pot 1 sites currently contribute to UIG

Gravesend

■ Contributing to UIG

**Falmouth** 

200018001600

1400 1200

1000

800 600

400

200

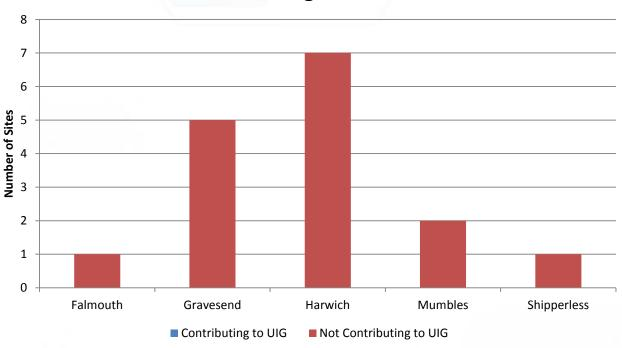
0

Sum of AQ (Million KWh's)



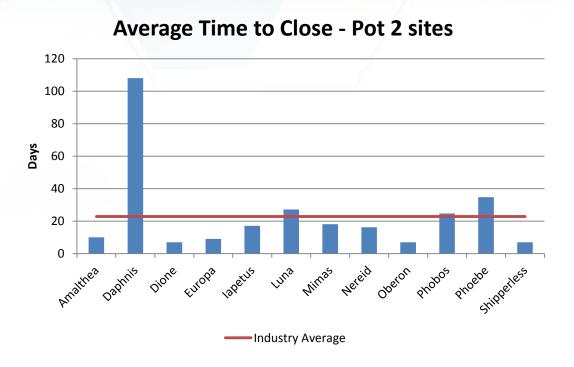
## Remaining Pot 1 Outstanding Sites – by count

#### **Outstanding Pot 1 sites**





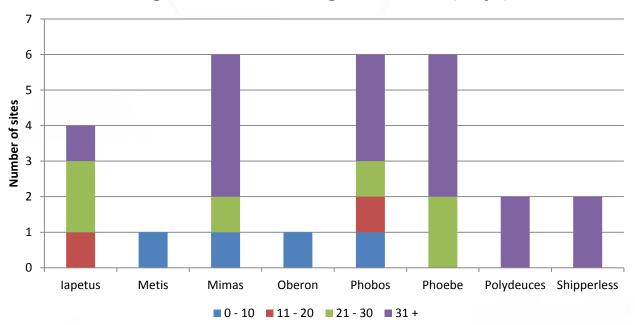
### Pot 2 sites – Average Time to Close



- This report not covered by Mod 0520A scope hence separate anonymous codes required – PAC not entitled to see this data
- Your Customer Account Manager can provide your code name(s)
- Industry average is 22.8 calendar days to close excludes current outstanding sites

# Pot 2 – Length of Time Open (Calendar Days)

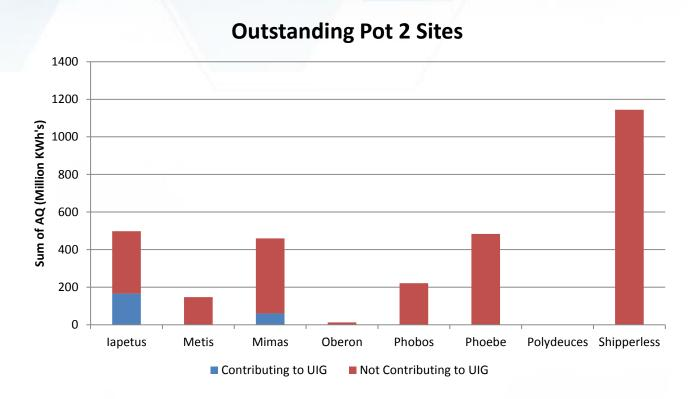
#### **Length of Outstanding Pot 2 sites (days)**



 Industry average is 22.8 calendar days to close – excludes current outstanding sites



# Outstanding Pot 2 sites – by AQ



 Shipper Polydeuces contains sites which do not contribute to UIG however the total AQ value is too small to be seen on this scale

