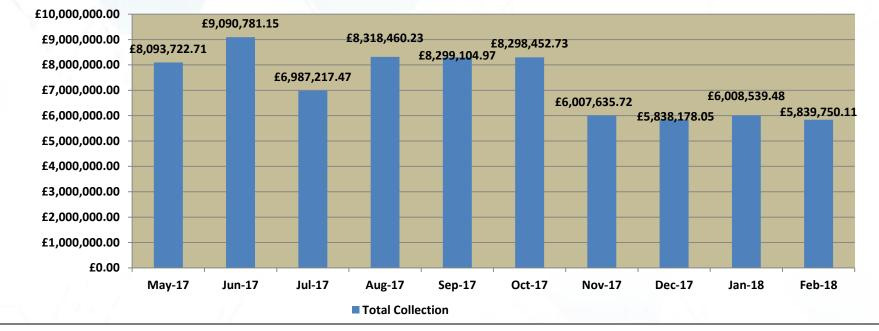
X Serve

DSC Credit Committee Operational Stats February 2018

Monthly Breakdown of Invoices Due

Monthly Breakdown of Invoices Due

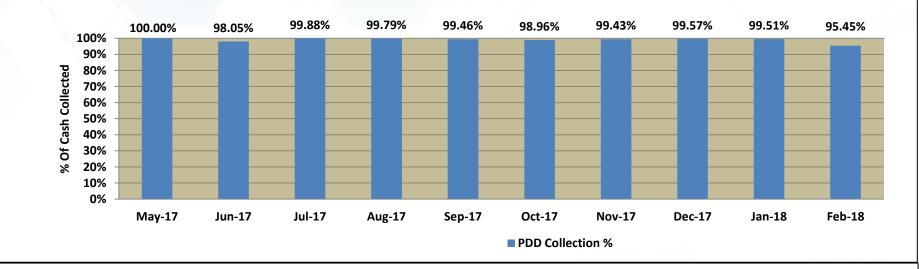


The above graph is a monthly breakdown of the monthly figures that were due for collection in a month.



Monthly Breakdown of Cash Collected


Monthly Breakdown of Cash Collected At Payment Due Date



The above graph is a monthly breakdown of the monthly figures that were collected on payment due date.



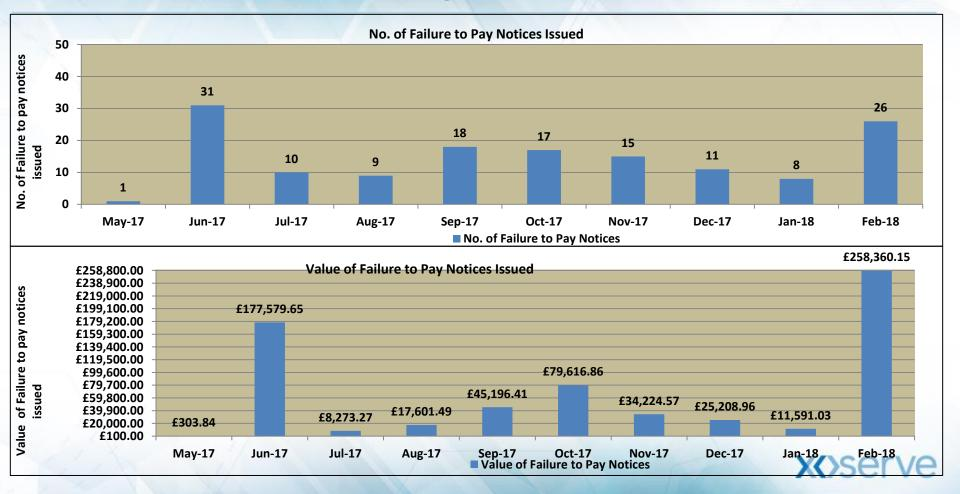
Monthly Breakdown of Cash Collected



The above graph is a monthly breakdown of the monthly figures that were collected on payment due date + 3 days.



Failure to Pay Notices Issued



Exposure

