

Best viewed in slide show mode (F5)

Energy Balancing Credit Committee Operational Stats

Operational Stats for November 2019 Created Date - 11th December 2019 Pack No. - 12/19 Created By - Sharon Bright

Distribution list - Satpal Kalsi Brendan Gill



X<>Serve

Click on each link to be taken to the page. (in slide show view only)

- Page 3 <u>Summary Page</u>
- Page 5 Cash Collection Stats
- Page 7 Cash Call Stats Monthly & Yearly Analysis
- Page 8 Cash Call Stats Issued & Paid
- •Page 9 Cash Call Stats Failure to Pay Cash Call Notices
- •Page 10 Cash Call Stats Failure to Pay Cash Call Notices Unpaid
- •Page 11 Cash Call Stats Yearly Analysis + Issued & Withdrawn
- •Page 12 Cash Call Stats Re-issued Cash Calls
- •Page 13 Cash Call Stats Revised Cash Calls
- •Page 14 Cash Call Stats % Cash Calls Issued
- •Page 15 Security Renewals Monthly Performance
- •Page 16 <u>Late Paid Interest</u>
- •Page 17 <u>FI Aggregate Limits</u>

Summary Page



(in slide show view only)

Last Months Pack:- Oct-19

Last Months Cash Calls -

Total Issued	1
Issued & Appealed	1
Re-Issued	0
Withdrawn	1
Revised	0
Issued & Paid on due date	0
FTPN CCN Paid	0
FTPN CCN Unpaid	0
CCN Unpaid (No FTPN issued)	0

This Months Pack:- Nov-19

Current Months Cash Calls -

Total Issued	4
Issued & Appealed	1
Re-Issued	0
Withdrawn	1
Revised	0
Issued & Paid on due date	3
FTPN CCN Paid	0
FTPN CCN Unpaid	0
CCN Unpaid (No FTPN issued)	0

Year to Date Cash Call Position -

Total Issued	26
Issued & Appealed	15
Re-Issued	0
Withdrawn	15
Revised	0
Issued & Paid on due date	11
FTPN CCN Paid	0
FTPN CCN Unpaid	0
CCN Unpaid (No FTPN issued)	0

Last Months Cash Collected -

D- 98.35%	% of Cash Collected at PDD-
+2 100%	% of Cash Collected PDD +2
5	Number of FTPN's Issued -

Oct-19 - Network Invoices Paid Late

Value	No. Paid Late
<£10,000	0
<£100,000	0
<£500,000	0
>£500,000	0
Total	0

Current Months Cash Collected -

% of Cash Collected at PDD-	98.17%
% of Cash Collected PDD +2	100%
Number of FTPN's Issued -	6

Nov-19 - Network Invoices Paid Late

Value	No. Paid Late
<£10,000	0
<£100,000	0
<£500,000	0
>£500,000	0
Total	0

Nov-19 - Further Security Requests

Associated name	Value	No. issued
	<£10,000	
	<£100,000	
	<£500,000	
	<£1,000,000	
	>£1,000,000	
	Total	0

Year to Date Network Invoices Paid Late

Total Paid Late	0
Total Value Paid Late	0
Count Ntwk A	0
Count Ntwk B	0
Count Ntwk C	0
Count Ntwk D	0
Count Ntwk E	0

Confidential

Page 3 of 17



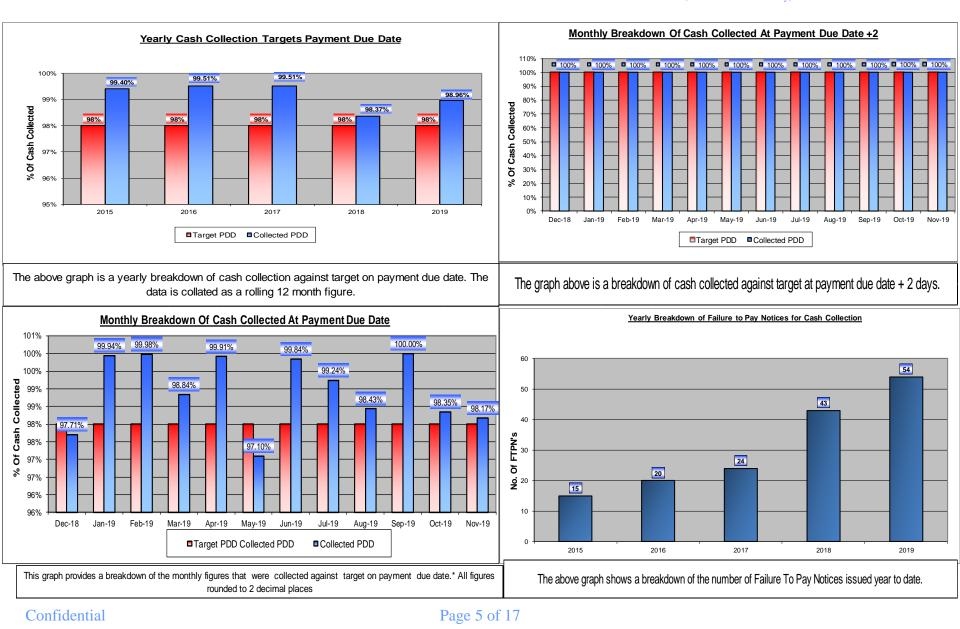
(in slide show view only)

Section 1 - Cash Collection

Cash Collection Stats



(in slide show view only)





(in slide show view only)

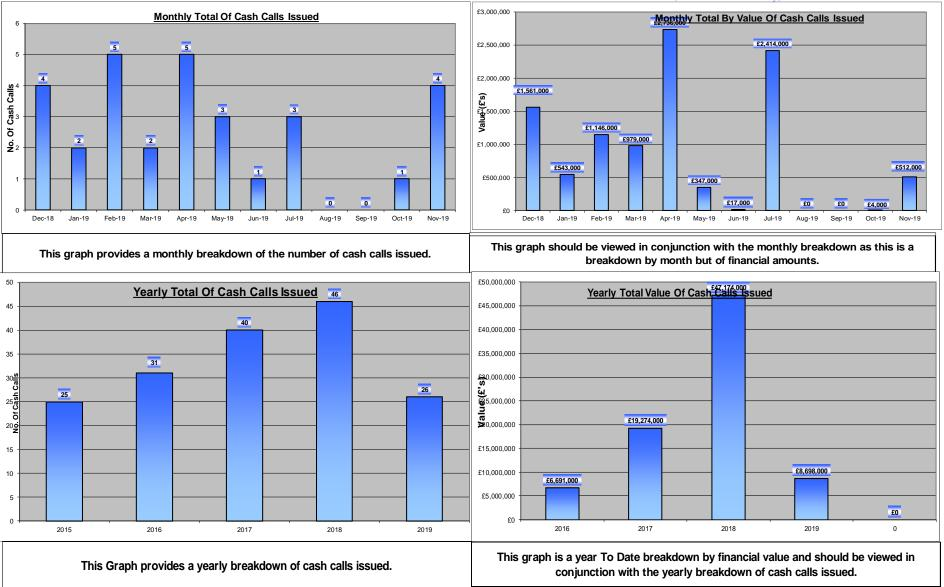
Section 2 - Cash Calls

Monthly & Yearly Analysis

Cash Call Stats



(in slide show view only)

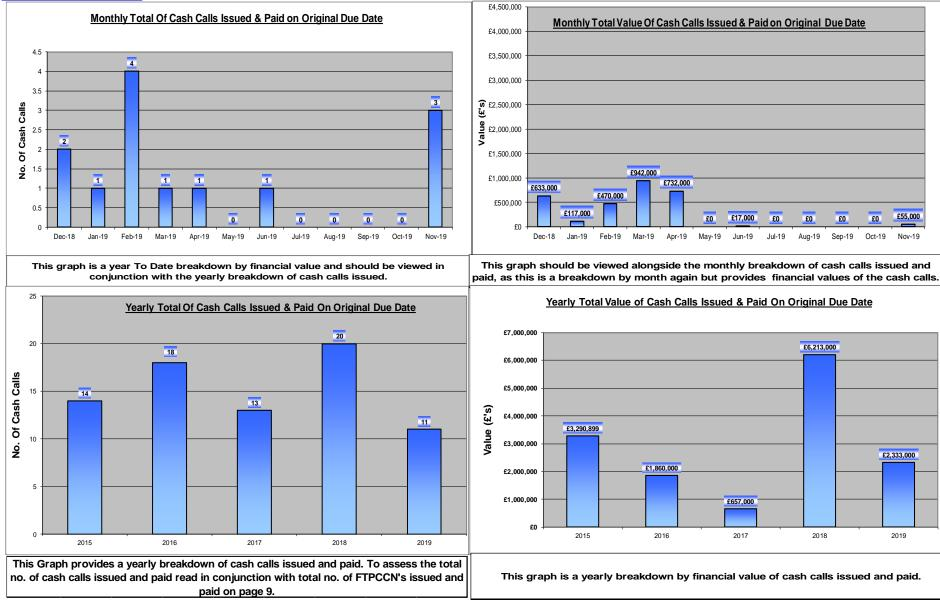


Confidential

Page 7 of 17



Issued & Paid

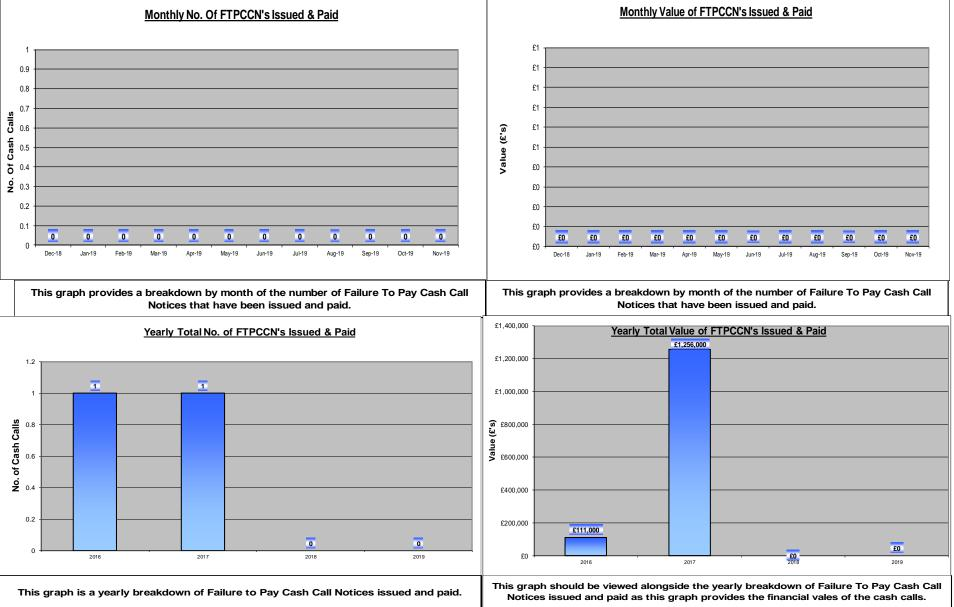


Confidential

Page 8 of 17



Failure to Pay Cash Call Notices

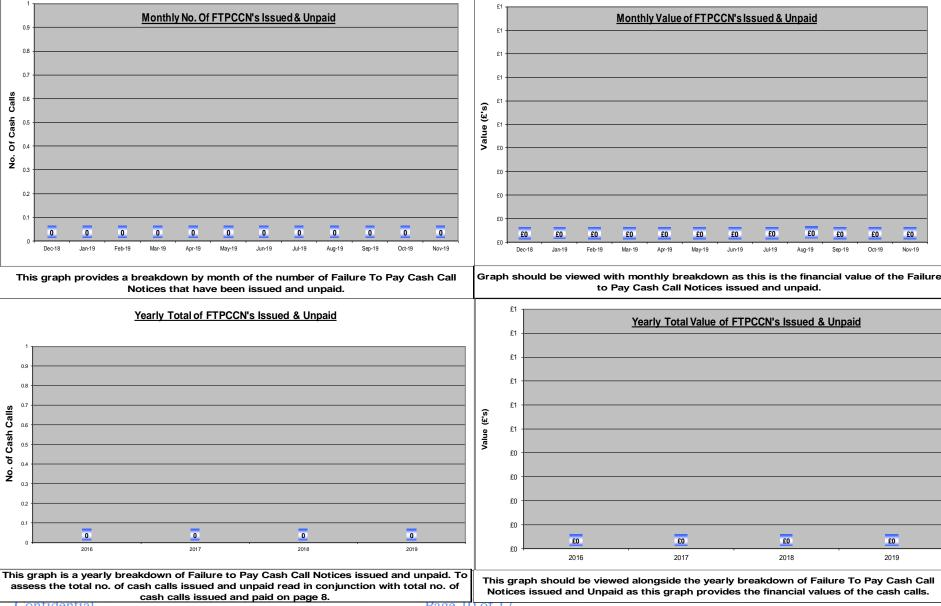


Confidential



Failure to Pay Cash Call Notices Unpaid

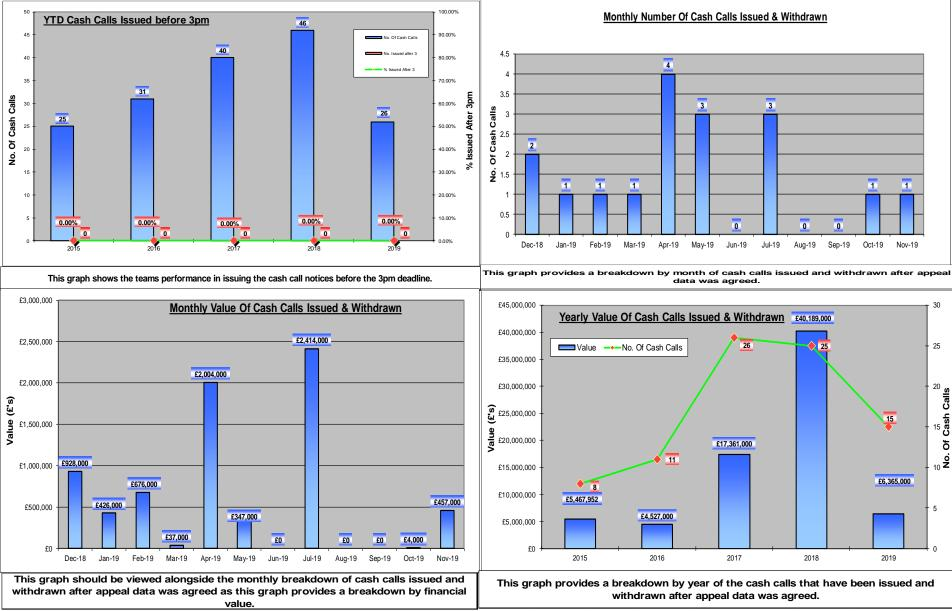
(in slide show view only)



Page 10 of 1

XOSETVE Click on xoserve logo to return to the contents page

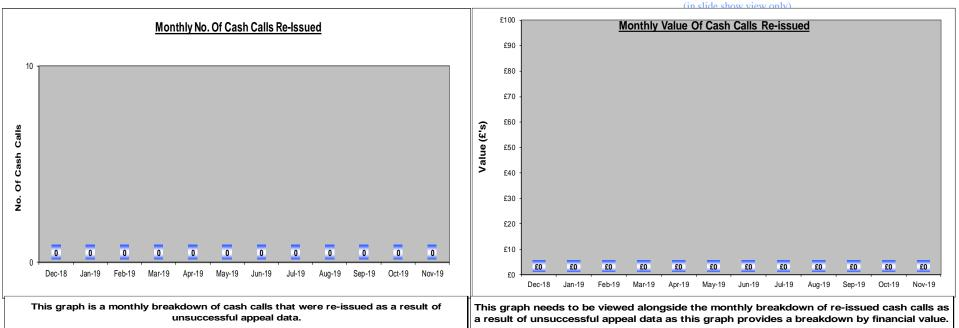
Yearly Analysis + Issued & Withdrawn

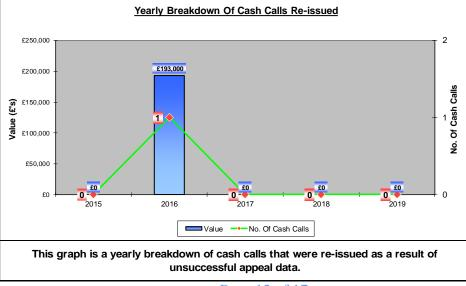


Page 11 of 17

Click on xoserve logo to return to the contents page

Re-Issued Cash Calls





Confidential

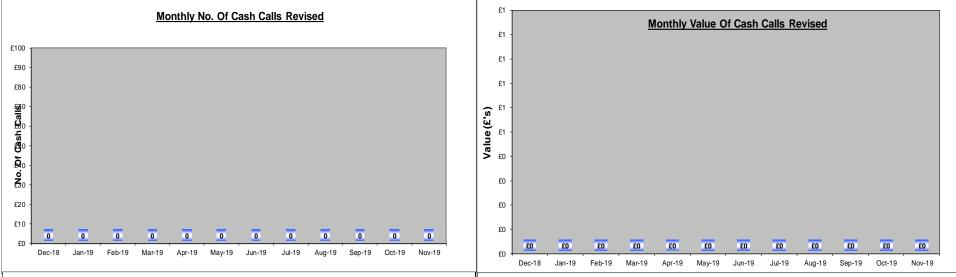
Page 12 of 17



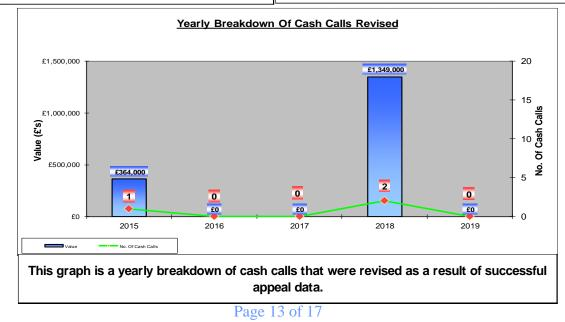
Revised Cash Calls

XOSETVE Click on xoserve logo to return to the contents page

(in slide show view only)



This graph is a monthly breakdown of cash calls that were revised as a result of successful This graph needs to be viewed alongside the monthly breakdown of revised cash calls as a appeal data. result of successful appeal data as this graph provides a breakdown by financial value.



Confidential

XOSETVE Click on xoserve logo to return to the contents page

Issued Cash Calls %

									show view	only)		
Issued after 3pm	0	0%	0	0%	0	0%	0	0%	0	0%	0	0%
Number of Cash Call Notices:	Ju	n-17	J	ul-17	Au	g-17	Ser	b-17	Oc	t-17	No	v-17
Issued		3		12		1		4		3		0
Appealed, Withdrawn	2	67%	10	83%	1	100%	4	100%	2	67%	0	0%
Appealed, Reissued & Paid	0	0%	0	0%	0	0%	0	0%	0	0%	0	0%
Appealed, Revised & Paid	0	0%	0	0%	0	0%	0	0%	0	0%	0	0%
Unpaid	0	0%	0	0%	0	0%	0	0%	0	0%	0	0%
Paid in Full	1	33%	2	17%	0	0%	0	0%	1	33%	0	0%
Issued after 3pm	0	0%	0	0%	0	0%	0	0%	0	0%	0	0%
Number of Cash Call Notices:	Dr	0.17	L 1	an-18	Fo	b-18	Ma	r-18	٨٥	r-18	Ma	v-18
Issued	De	Dec-17		11		3		1		0		3
Appealed, Withdrawn	1	33%	7	70%	2	67%	3	27%	0	0%	1	33%
Appealed, Reissued & Paid	0	0%	0	0%	0	0%	0	0%	0	0%	0	0%
Appealed, Revised & Paid	0	0%	0	0%	0	0%	1	9%	0	0%	0	0%
Unpaid	0	0%	0	0%	0	0%	0	0%	0	0%	0	0%
Paid in Full	2	67%	4	30%	1	33%	8	73%	0	0%	2	67%
Issued after 3pm	0	0%	0	0%	0	0%	0	0%	0	0%	0	0%
Number of Cook Coll National		- 10			A	~ 10	Con	10	0.0	4 40	Na	
Number of Cash Call Notices: Issued	JU	<mark>n-18</mark> 2	J	Jul-18 4		Aug-18 5		Sep-18 2		Oct-18		v-18
Appealed, Withdrawn	2	100%	3	4 75%	2	40%	2	2 100%	0	0%	1	100%
Appealed, Reissued & Paid	0	0%	0	0%	0	40%	0	0%	0	0%	0	0%
Appealed, Revised & Paid	0	0%	1	25%	0	0%	0	0%	0	0%	0	0%
Unpaid	0	0%	0	0%	0	0%	0	0%	0	0%	0	0%
Paid in Full	0	0%	0	0%	3	60%	0	0%	0	0%	0	0%
Issued after 3pm	0	0%	0	0%	0	0%	0	0%	0	0%	0	0%
			1		T				I			
Number of Cash Call Notices:	De	ec-18	J	an-19		b-19		r-19		r-19	May-19	
Issued		4		2		5		2		5		3
Appealed, Withdrawn	2	50%	1	50%	1	20%	1	50%	4	80%	3	100%
Appealed, Reissued & Paid	0	0%	0	0%	0	0%	0	0%	0	0%	0	0%
Appealed, Revised & Paid	0	0%	0	0%	0	0%	0	0%	0	0%	0	0%
Unpaid Paid in Full	0	0%	0	0% 50%	0 4	0% 80%	0	0%	0	0% 20%	0	0% 0%
Issued after 3pm	0	50% 0%	0	50% 0%	4	80% 0%	0	50% 0%	0	20%	0	0%
issued alter Spin	0	076	0	076	0	0%	0	076	0	076	0	076
Number of Cash Call Notices:	Ju	n-19	J	ul-19	Au	g-19	Sep	b-19	Oc	:t-19	No	v-19
Issued		1		3		4		D		1	4	
Appealed, Withdrawn	0	0%	3	100%	1	25%	0	0%	1	100%	1	25%
Appealed, Reissued & Paid	0	0%	0	0%	0	0%	0	0%	0	0%	0	0%
Appealed, Revised & Paid	0	0%	0	0%	0	0%	0	0%	0	0%	0	0%
Unpaid	0	0%	0	0%	0	0%	0	0%	0	0%	0	0%
Paid in Full	1	100%	0	0%	3	75%	0	0%	0	0%	3	75%
Issued after 3pm	0	0%	0	0%	0	0%	0	0%	0	0%	0	0%

Confidential

Page 14 of 17

Security Renewals Monthly

Performance



(in slide show view only)

Month of Expiry	Nov	/-16	De	c-16	Jar	n-17	Feb	o-17	Ma	r-17	Ар	r-17	May-17		Jun-17		Jul-17		Aug-17		Sep-17		Oct-17	
Issued	;	3	1	6	:	2		7		7		8		10		11		8		6		13		8
No. of Securities renewed After Expiry	0	0%	0	0%	0	0%	0	0%	0	0%	0	0%	0	0%	0	0%	0	0%	0	0%	0	0%	0	0%
No. of Securities Renewed Before Expiry	3	100%	16	100%	2	100%	7	100%	7	100%	8	100%	10	100%	11	100%	8	100%	6	100%	13	100%	8	0%
Securities still pending	0	0%	0	0%	0	0%	0	0%	0	0%	0	0%	0	0%	0	0%	0	0%	0	0%	0	0%	0	0%

Month of Expiry	Nov	v-17	De	c-17	Jar	n-18	Feb	b-18	Ma	r-18	Ар	r-18	Ma	y-18	Jur	n-18	Jul	-18	Aug	g-18	Sep-18		Oc	t-18
Issued		3	1	17	:	2	1	11		6		6		13		10		7		5		14		3
No. of Securities renewed After Expiry	0	0%	0	0%	0	0%	0	0%	0	0%	0	0%	0	0%	0	0%	0	0%	0	0%	0	0%	0	0%
No. of Securities Renewed Before Expiry	3	100%	17	100%	2	100%	11	100%	6	100%	6	100%	13	100%	10	100%	7	100%	5	100%	14	100%	8	100%
Securities still pending	0	0%	0	0%	0	0%	0	0%	0	0%	0	0%	0	0%	0	0%	0	0%	0	0%	0	0%	0	0%

Month of Expiry	Nov	v-18	De	c-18	Jar	n-19	Feb	b-19	Ma	r -19	Ар	r -19	Ma	y-19	Jur	า-19	Ju	-19	Aug	g-19	Se	b-19	Oct	-19
Issued		5	1	19	(D	1	0	4	5		7	1	5	1	10	1	3	1	3	1	9	1	6
No. of Securities renewed After Expiry	0	0%	0	0%	0	0%	0	0%	0	0%	0	0%	0	0%	0	0%	0	0%	0	0%	0	0%	0	0%
No. of Securities Renewed Before Expiry	5	100%	19	100%	0	0%	10	100%	5	100%	7	100%	15	100%	10	100%	13	100%	13	100%	19	100%	16	0%
Securities still pending	0	0%	0	0%	0	0%	0	0%	0	0%	0	0%	0	0%	0	0%	0	0%	0	0%	0	0%	0	100%

Month of Expiry	Nov	v-19	De	c-19	Jan	-20	Feb	o-20	Mai	r-20	Ар	r-20	Ma	y-20	Jur	n-20	Ju	-20	Aug	g-20	Se	o-20	Oc	t-20
Issued	9		22		3		10		7		11		12		19		12		22		13		17	
No. of Securities renewed After Expiry	0	0%	0	0%	0	0%	0	0%	0	0%	0	0%	0	0%	0	0%	0	0%	0	0%	0	0%	0	0%
No. of Securities Renewed Before Expiry	9	100%	13	59%	0	0%	10	100%	7	100%	11	100%	12	100%	10	100%	12	100%	22	100%	13	100%	17	0%
Securities still pending	0	0%	9	0%	3	0%	0	0%	0	0%	0	0%	0	0%	0	0%	0	0%	0	0%	0	0%	0	100%

Late Paid Interest



(in slide show view only)

	2017/18	2017/18	2018	2018	2018/19	2018/19	2019	2019	2019	2019
	to Users from	Recovery charges charged to Users from October 2017 to March 2018	to Users from	Recovery charges charged to Users from April 2018 to September 2018	Users from	Recovery charges charged to Users fromOctober 2018 to March 2019	Interest charged to Users from April 2019 to October 2019	Recovery charges charged to Users fromOctober 2018 to March 2019	Interest charged to Users from October 2019 to March 2020	Recovery charges charged to Users from October 2019 to March 2020
ADHOC	-£44.03	-£180.00	-£0.03	-£200.00	£0.00	£0.00	£0.00	£0.00	£0.00	£0.00
ADT	£10.02	£60.00	-£89.64	-£100.00	£0.00	£0.00	-£397.09	-£200.00	£43.88	£0.00
EBI	£25.16	£1,080.00	£327.85	£560.00	£104.48	£480.00	£483.83	£1,070.00	£123.05	£420.00
INR	£35.60	£590.00	£230.41	£140.00	£27.42	£410.00	-£592.92	£190.00	£0.00	£440.00
TOTAL	£26.75	£1,550.00	£468.60	£400.00	£131.90	£890.00	-£506.19	£1,060.00	£166.93	£860.00

- Figures are cumulative and calculated by Reference Rate + 8% as per Late Payment of Commercial Debt Act 1998

- Plus Recovery charge based on original value of invoice paid late (Not charged for Late Credit Payment to Users)

Financial Institution Aggregate





(in slide show view only)

Data Correct as of: 11/12/2019

BNP Paribas	0.20%
Credit Agricole Corporate and Investment Bank	2.69%
Mizuho Bank, Ltd.	3.93%
ING Bank N.V.	10.94%
SEB AB	22.70%
Societe Generale	31.83%
Standard Chartered Bank	34.35%
HSBC Bank plc	39.81%
Landesbank Hessen-Thueringen GZ	41.89%
Nordea Bank AB	46.89%
JPMorgan Chase Bank, N.A.	53.13%
Credit Industriel et Commercial	65.24%
Natixis	67.39%
Sumitomo Mitsui Banking Corporation	67.98%
Barclays Bank PLC	71.76%
Santander UK plc	72.66%
DBS Bank Ltd.	73.39%
Lloyds Bank Corporate Markets plc	79.63%
Svenska Handelsbanken AB	90.07%
DZ BANK AG	93.60%
Nordea Bank Abp	95.84%
MUFG Bank, Ltd.	96.09%
Citibank, N.A.	96.31%
DNB Bank ASA	98.71%
Rabobank	99.98%
Lloyds Bank plc	100.00%